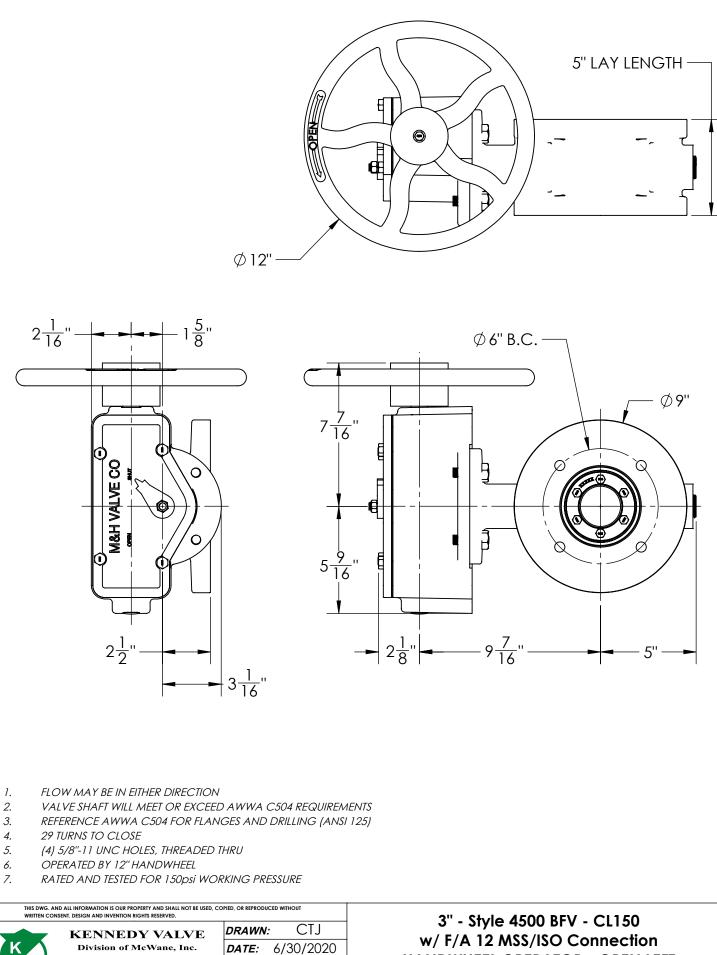
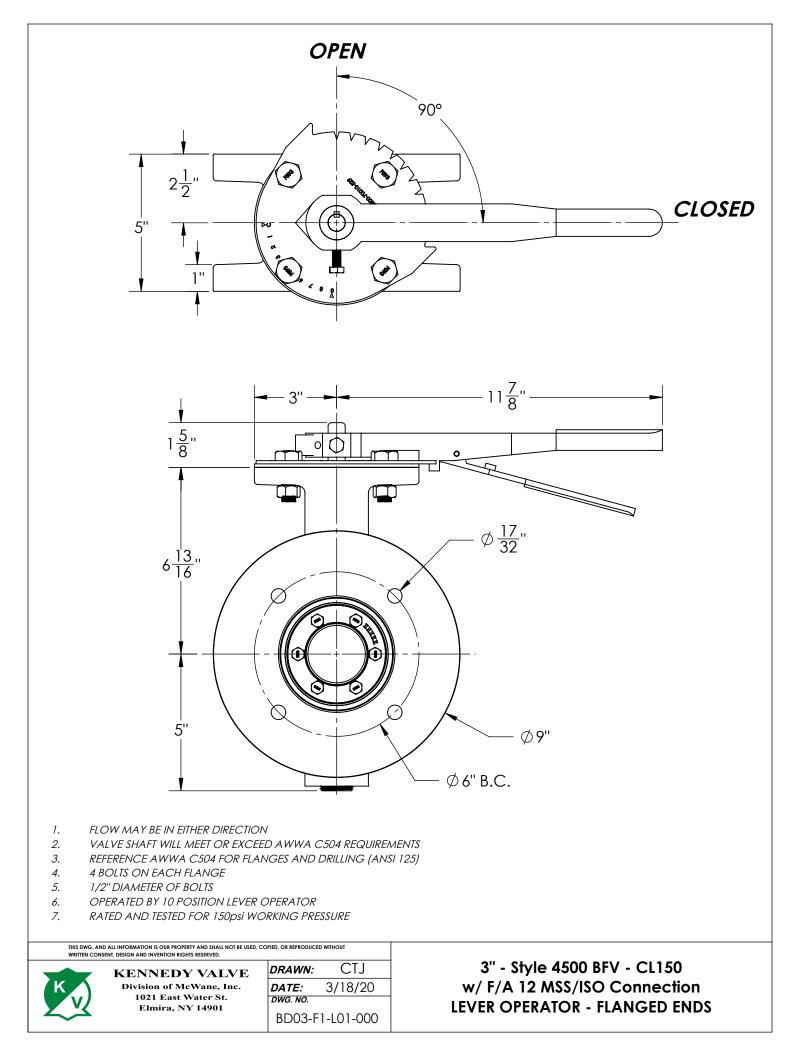
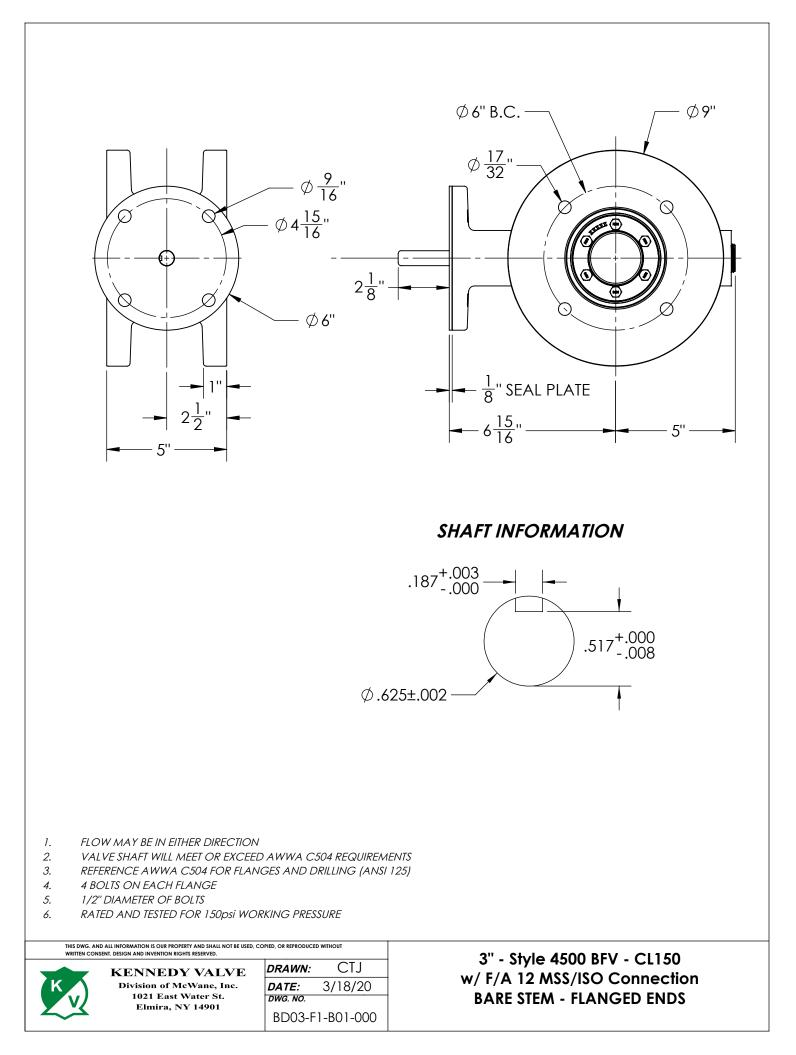


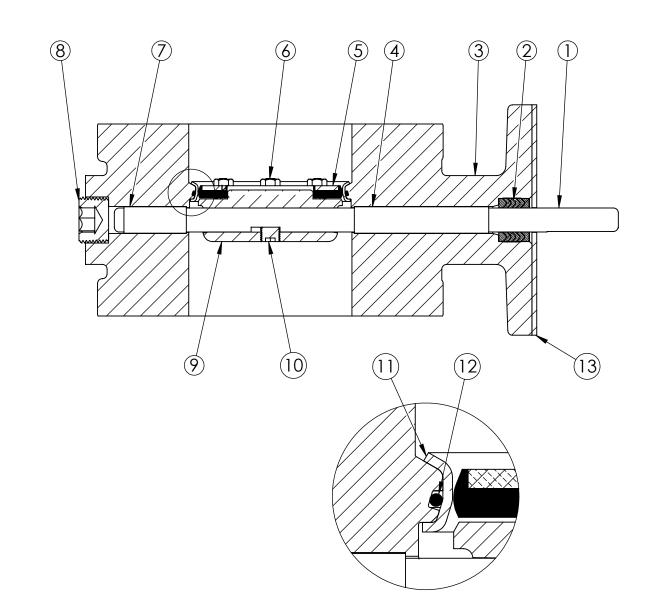
KENNEDY VAL Division of McWane, In 1021 East Water St. Elmira, NY 14901 DRAWN: C13 DATE: 6/30/2020 DWG: NO. BD03-F1-M11-000 3" - Style 4500 BFV - CL150 w/ F/A 12 MSS/ISO Connection BURIED OPERATOR - OPEN LEFT FLANGED ENDS



DATE: 1021 East Water St. DWG. NO. Elmira, NY 14901 BD03-F1-M31-000 HANDWHEEL OPERATOR - OPEN LEFT **FLANGED ENDS**







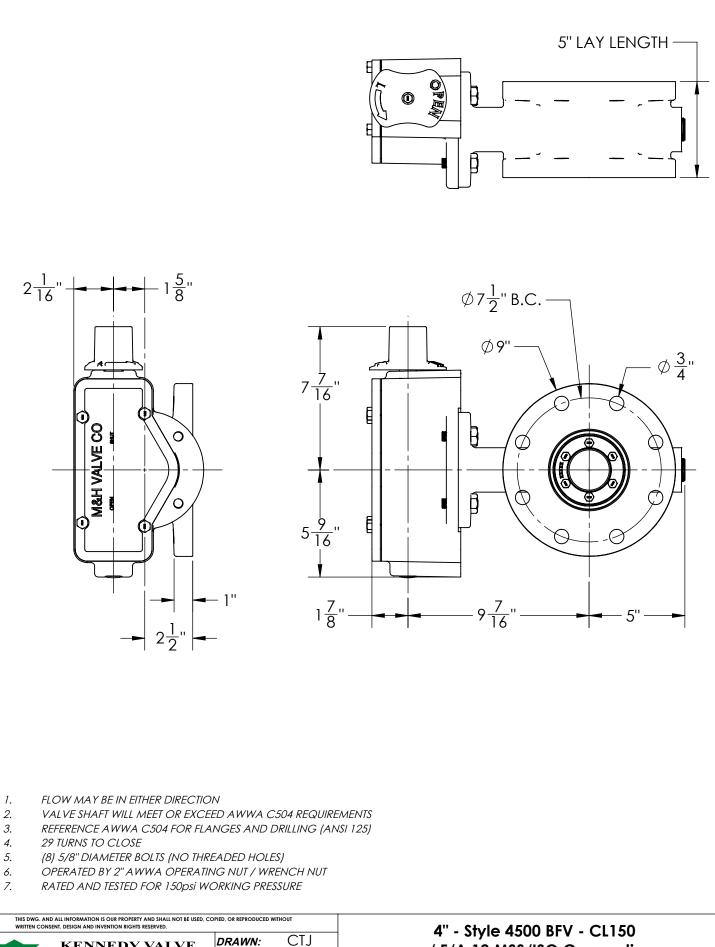
ITEM NO.	DESCRIPTION	MATERIAL
1	VANE SHAFT	304 STAINLESS STEEL, ASTM A-276
2	V-RING PACKING SET	EPDM, BUNA-N
3	BFV BODY	DUCTILE IRON, ASTM A-536
4	UPPER JOURNAL BEARING	NYLATRON
5	VANE SEAT RING	EPT W/ SS INSERT
6	HEX HEAD CAPSCREW	18-8 STAINLESS STEEL W/ NYLOC PATCH
7	LOWER JOUNRAL BEARING	NYLATRON
8	BFV BODY END PLUG	STEEL
9	BFV VANE	DUCTILE IRON, ASTM A-536
10	VANE SHAFT TORQUE PLUG	18-8 STAINLESS STEEL
11	BODY SEAT RING	316 STAINLESS STEEL
12	BODY O-RING	BUNA-N
13	ISO FA12 SEAL (FOR BOUGHT OPER.)	COMMERCIAL STEEL



KENNEDY VALVE Division of McWane, Inc. 1021 East Water St. Elmira, NY 14901
 DRAWN:
 CTJ

 DATE:
 3/18/20

 DWG: NO.
 BB03-F1-B01-000



KENNEDY VALVE Division of McWane, Inc. 1021 East Water St. Elmira, NY 14901

DRAWN:

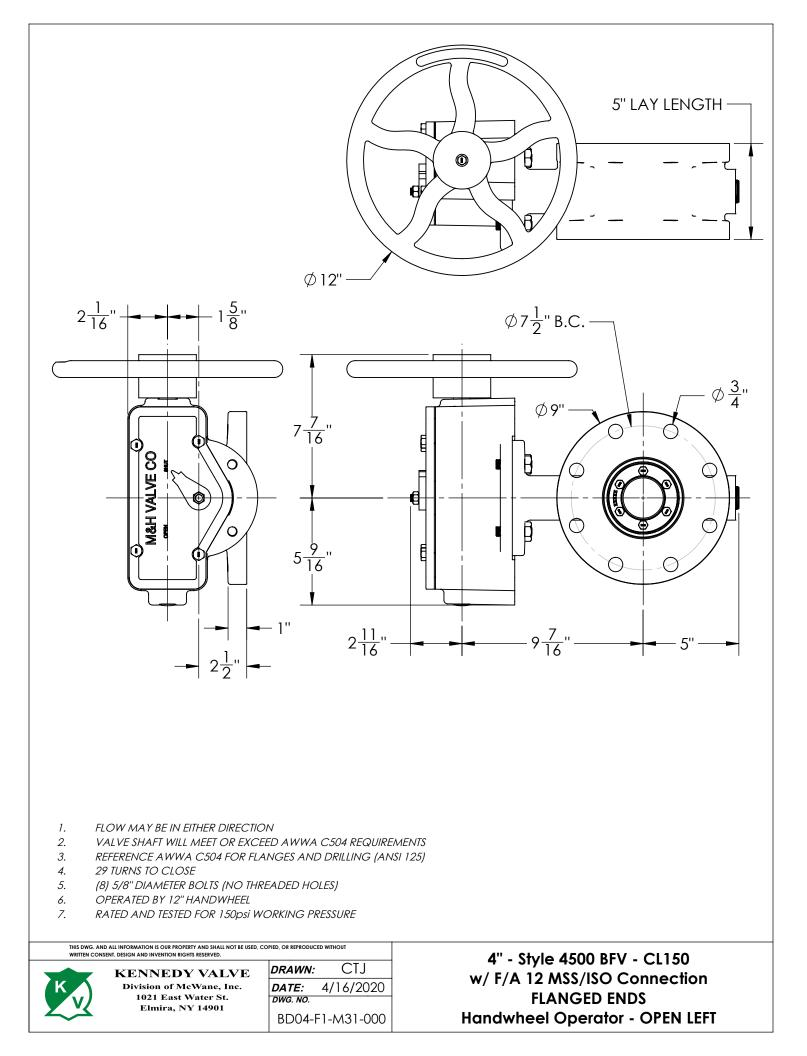
DATE:

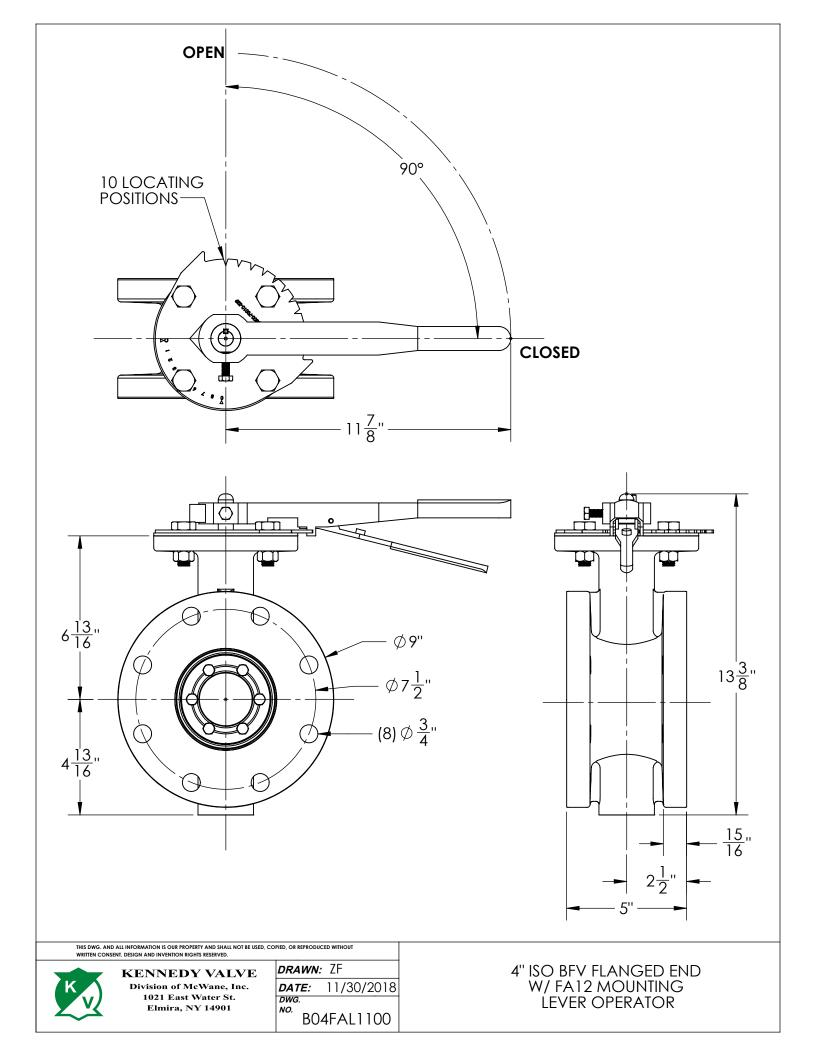
DWG. NO.

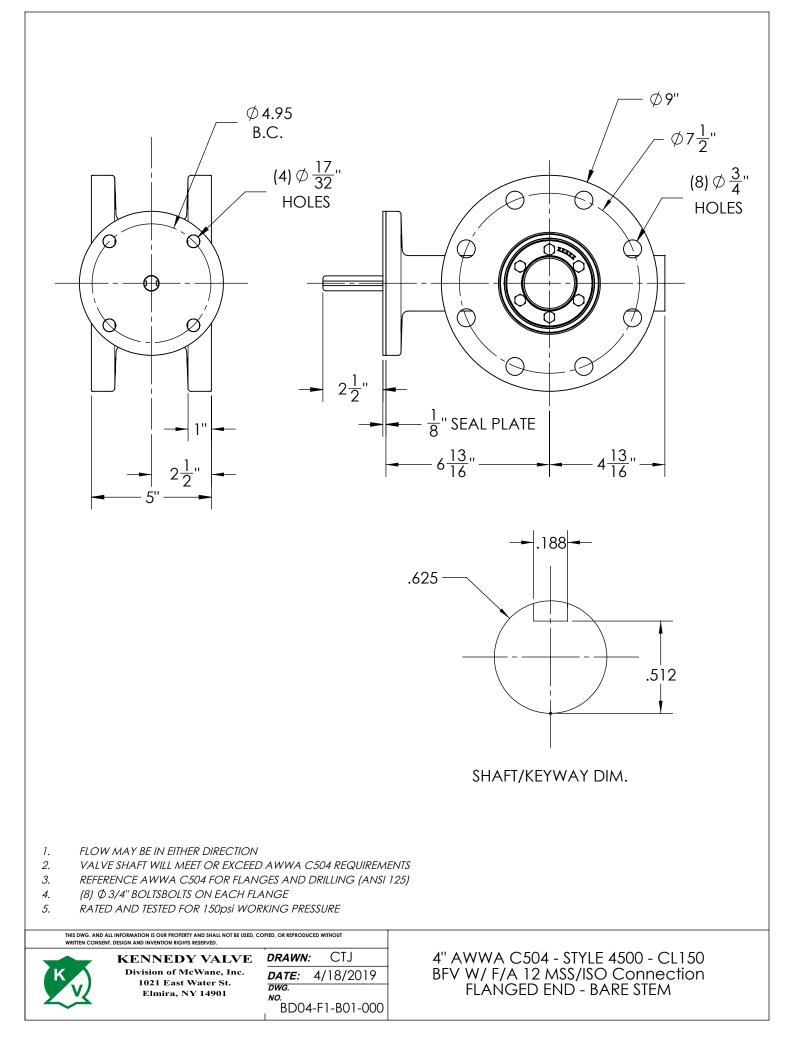
6/30/2020

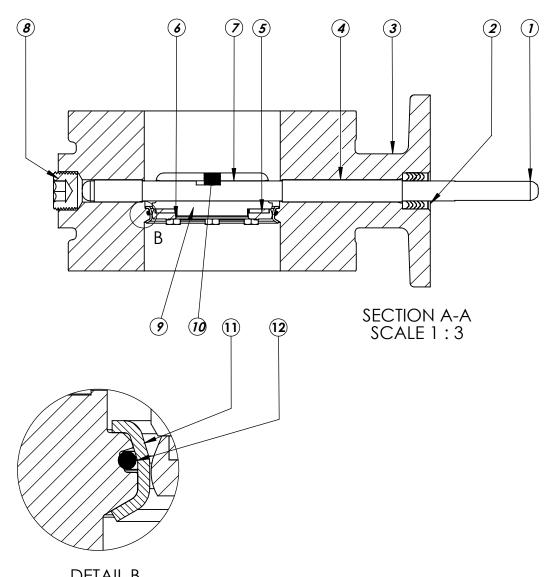
BD04-F1-M11-000

4" - Style 4500 BFV - CL150 w/ F/A 12 MSS/ISO Connection **FLANGED ENDS BURIED Operator - OPEN LEFT**









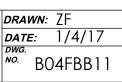
DETAIL B SCALE 2 : 1

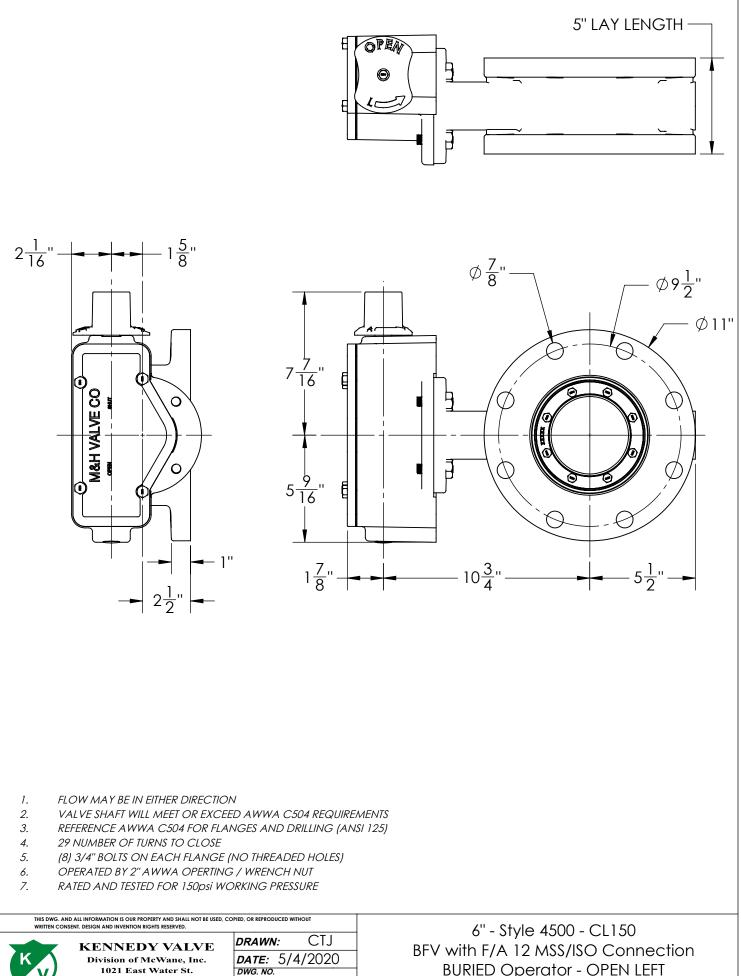
ITEM NO.	DESCRIPTION	MATERIAL
1	VANE SHAFT	304 STAINLESS STEEL, ASTM A-276
2	V-RING PACKING SET	EPDM, BUNA-N
3	BFVBODY	DUCTILE IRON ASTM A-536
4	UPPER JOURNAL BEARING	NYLATRON
5	VANE SEAT RING	EPT with SS INSERT
6	HEX HEAD CAPSCREW	18-8 STAINLESS STEEL with NYLOC PATCH
7	LOWER JOURNAL BEARING	NYLATRON
8	BFV BODY END PLUG	STEEL
9	BFV VANE	DUCTILE IRON ASTM A-536
10	VANE SHAFT TORQUE PLUG	18-8 STAINLESS STEEL
11	BODY SEAT RING	316 STAINLESS STEEL
12	BODY SEAT O-RING	BUNA-N

THIS DWG. AND ALL INFORMATION IS OUR PROPERTY AND SHALL NOT BE USED, COPIED, OR REPRODUCED WITHOUT WRITTEN CONSENT. DESIGN AND INVENTION RIGHTS RESERVED.



KENNEDY VALVE Division of McWane, Inc. 1021 East Water St. Elmira, NY 14901

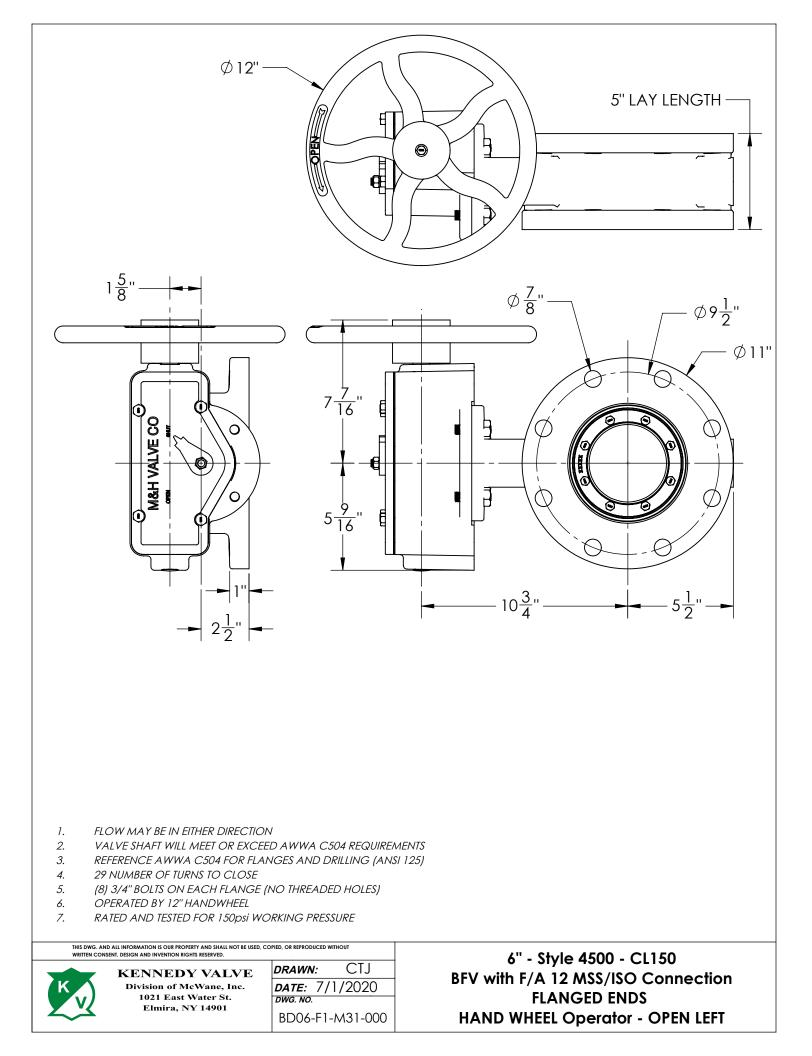


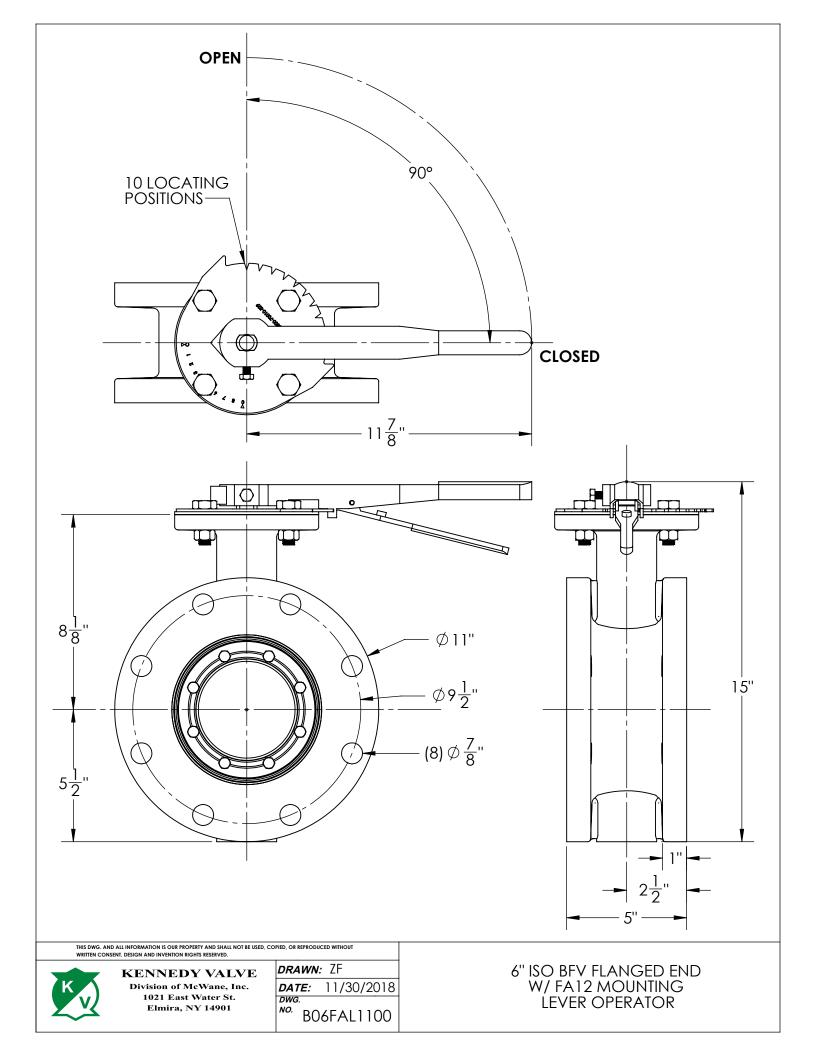


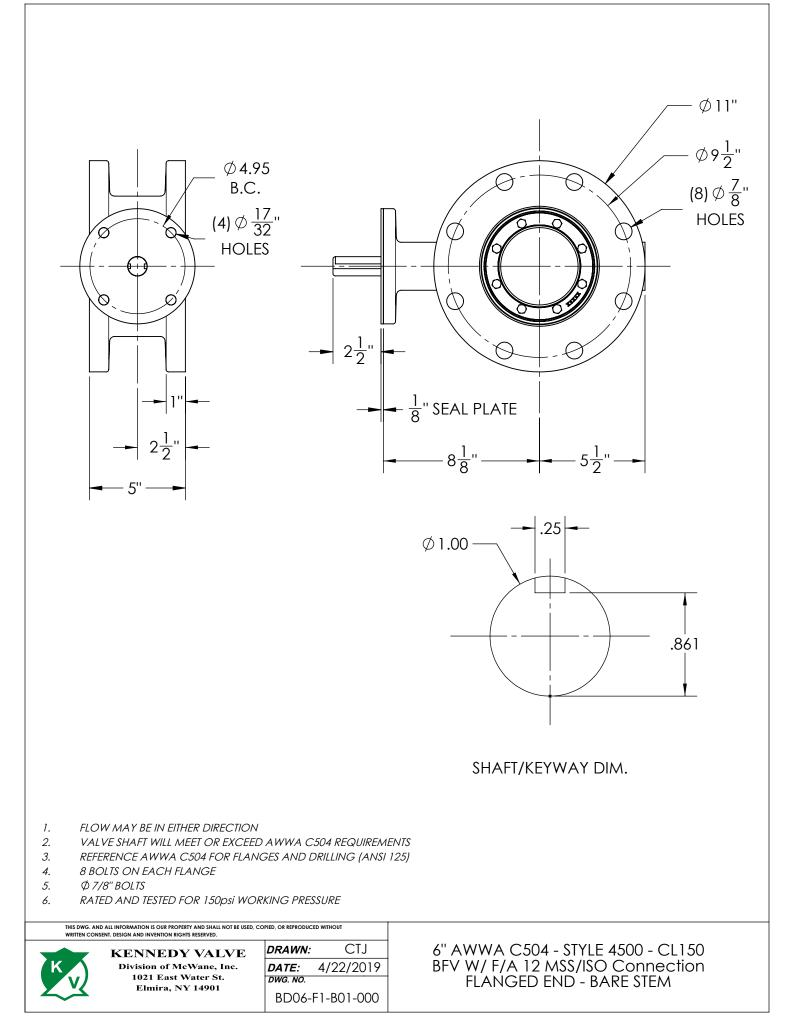
DWG. NO. BD06-F1-M11-000

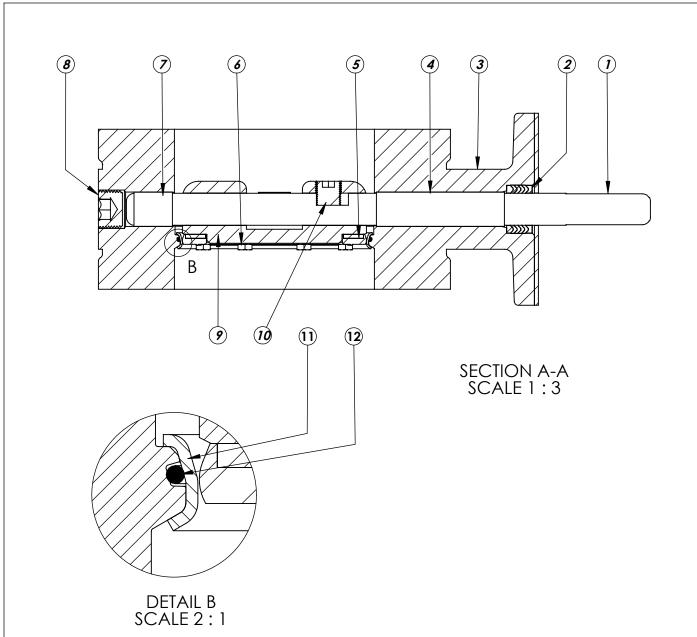
Elmira, NY 14901

BURIED Operator - OPEN LEFT FLANGED ENDS





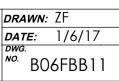


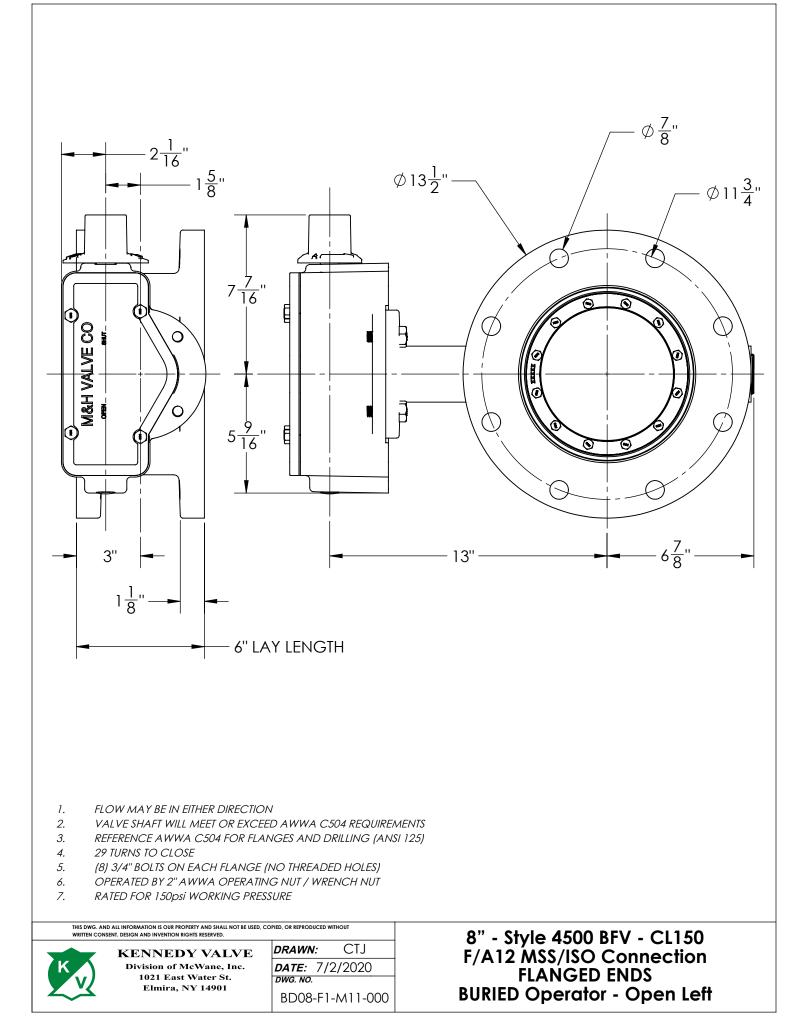


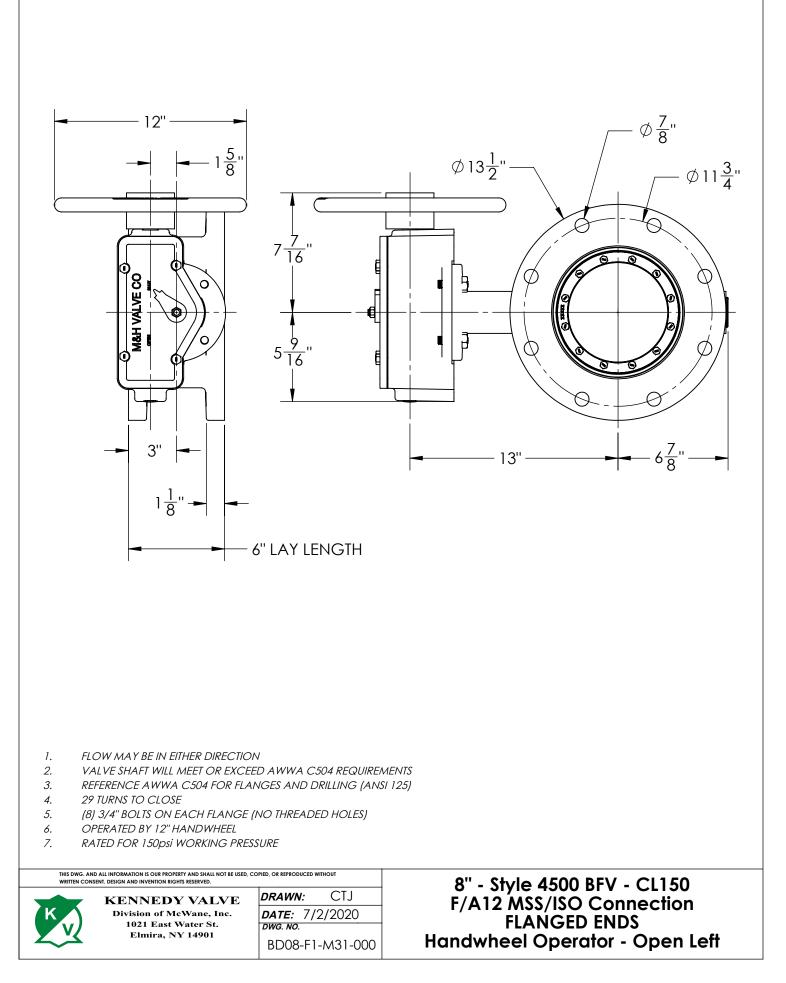
ITEM NO.	DESCRIPTION	MATERIAL
1	VANE SHAFT	304 STAINLESS STEEL, ASTM A-276
2	V-RING PACKING SET	EPDM, BUNA-N
3	BFVBODY	DUCTILE IRON ASTM A-536
4	UPPER JOURNAL BEARING	NYLATRON
5	VANE SEAT RING	EPT with SS INSERT
6	HEX HEAD CAPSCREW	18-8 STAINLESS STEEL with NYLOC PATCH
7	LOWER JOURNAL BEARING	NYLATRON
8	BFV BODY END PLUG	STEEL
9	BFV VANE	DUCTILE IRON ASTM A-536
10	VANE SHAFT TORQUE PLUG	18-8 STAINLESS STEEL
11	BODYSEATRING	316 STAINLESS STEEL
12	BODY SEAT O-RING	BUNA-N

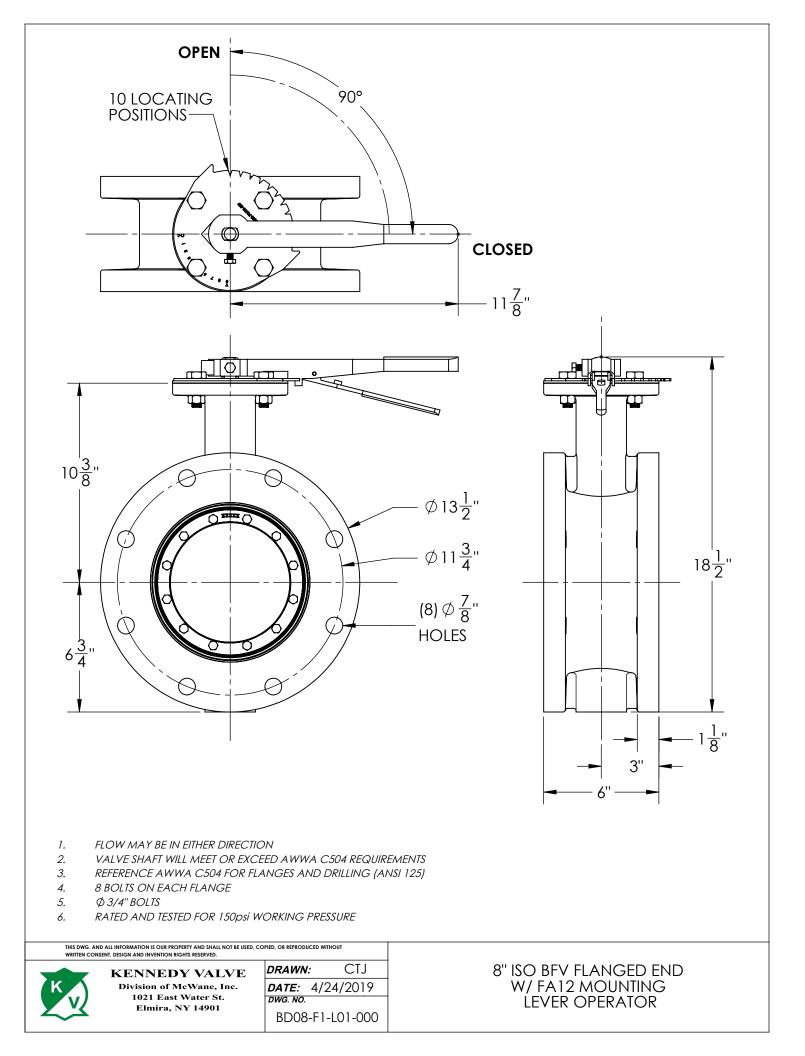


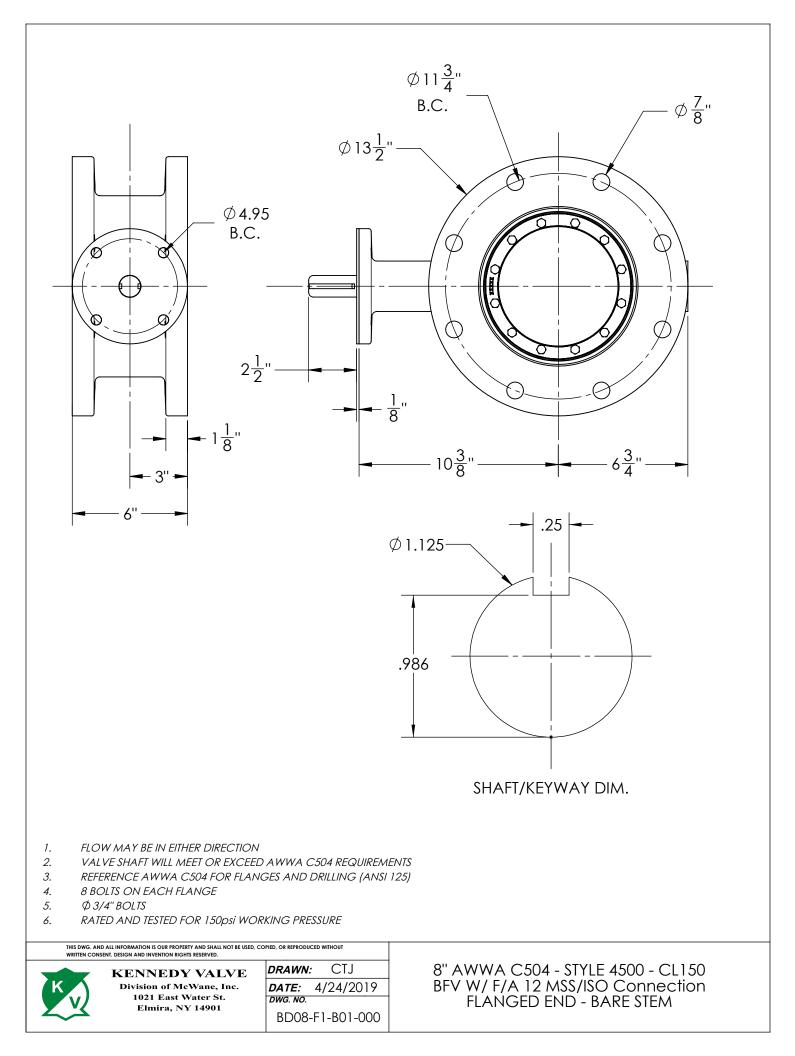
KENNEDY VALVE Division of McWane, Inc. 1021 East Water St. Elmira, NY 14901

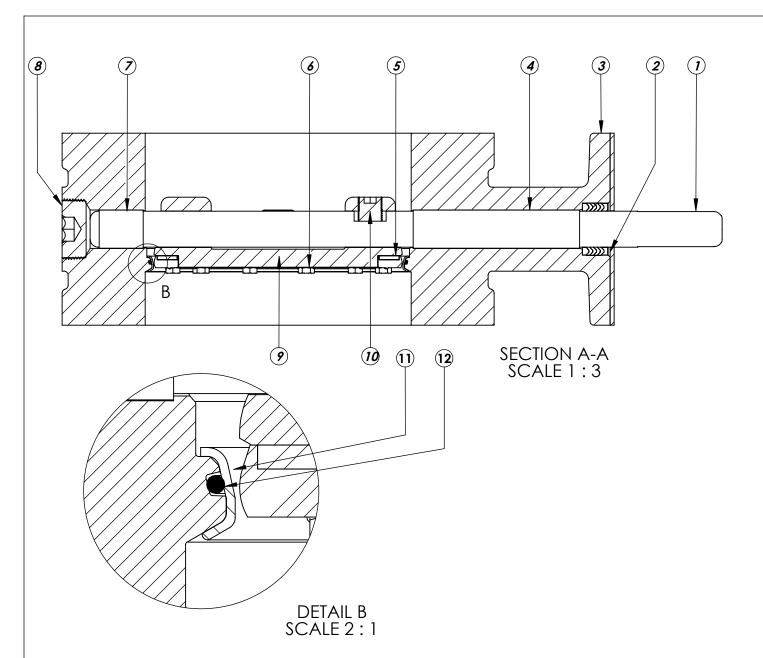








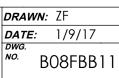


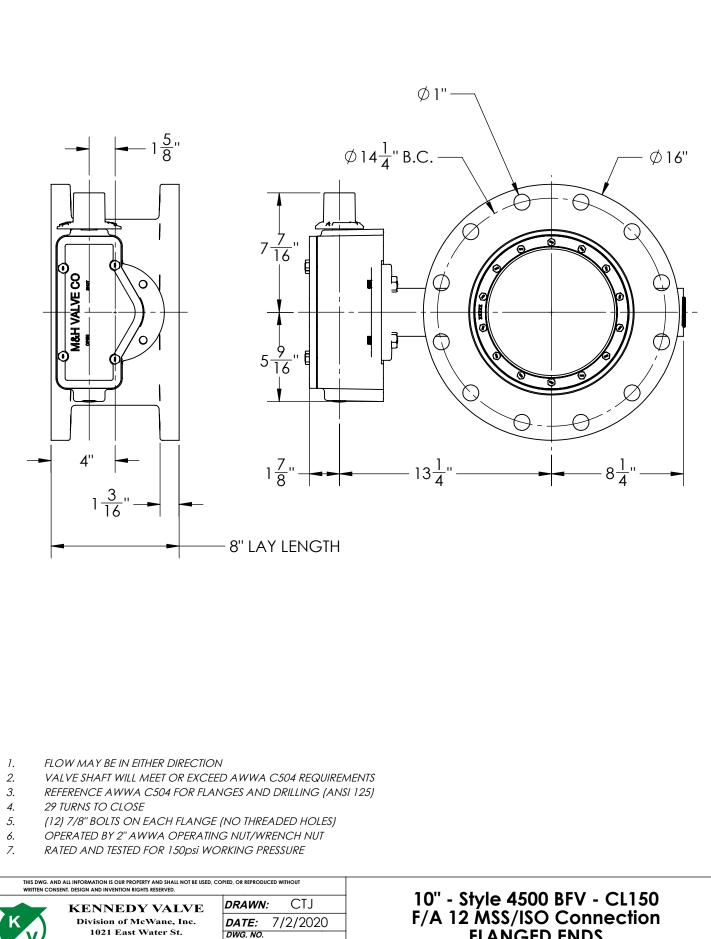


ITEM NO.	DESCRIPTION	MATERIAL
1	VANE SHAFT	304 STAINLESS STEEL, ASTM A-276
2	V-RING PACKING SET	EPDM, BUNA-N
3	BFV BODY	DUCTILE IRON ASTM A-536
4	UPPER JOURNAL BEARING	NYLATRON
5	VANE SEAT RING	EPT with SS INSERT
6	HEX HEAD CAPSCREW	18-8 STAINLESS STEEL with NYLOC PATCH
7	LOWER JOURNAL BEARING	NYLATRON
8	BFV BODY END PLUG	STEEL
9	BFV VANE	DUCTILE IRON ASTM A-536
10	VANE SHAFT TORQUE PLUG	18-8 STAINLESS STEEL
11	BODY SEAT RING	316 STAINLESS STEEL
12	BODY SEAT O-RING	BUNA-N



KENNEDY VALVE Division of McWane, Inc. 1021 East Water St. Elmira, NY 14901

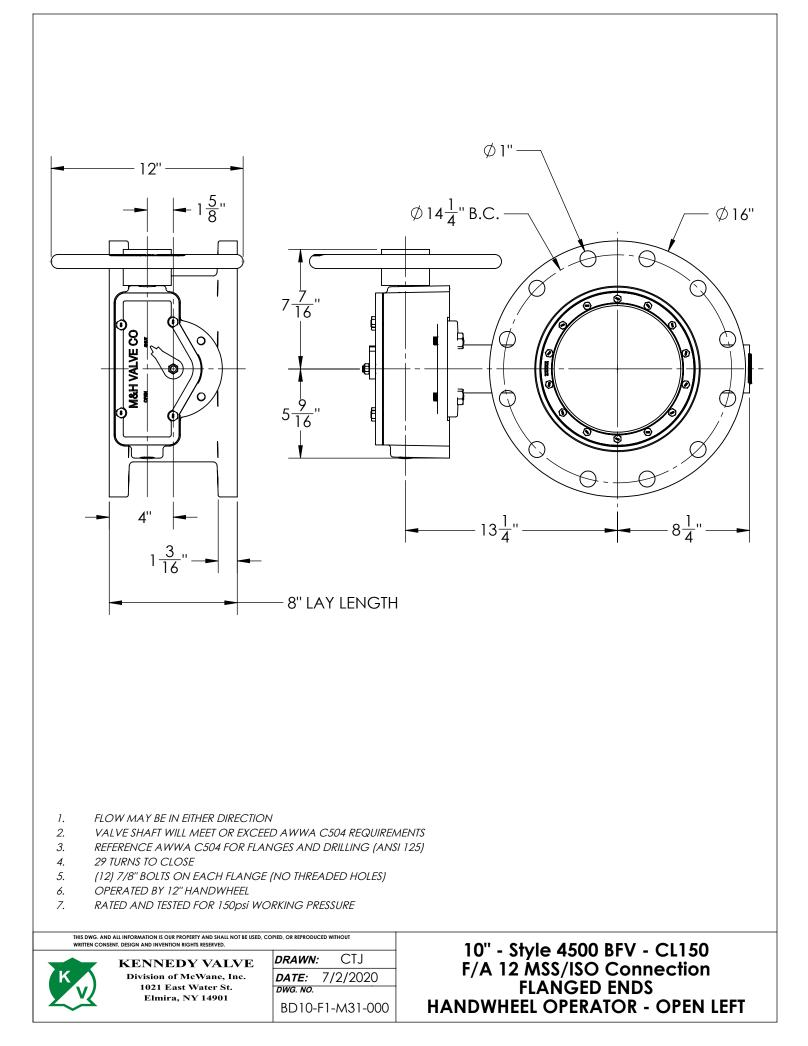


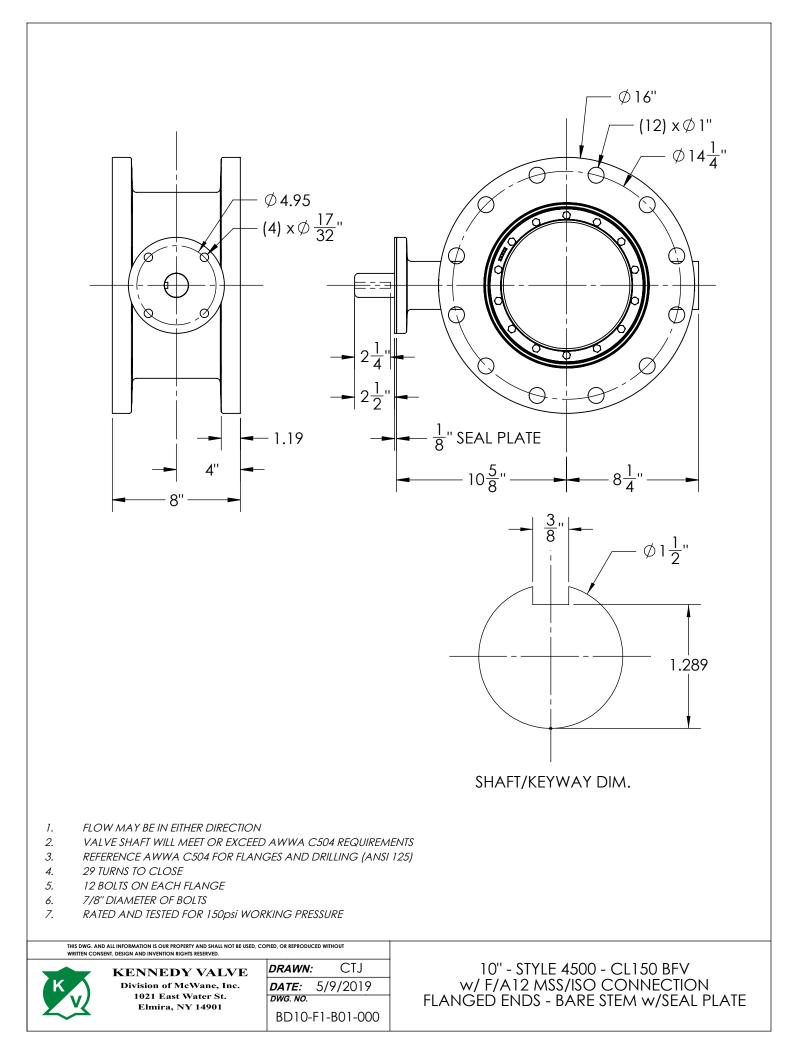


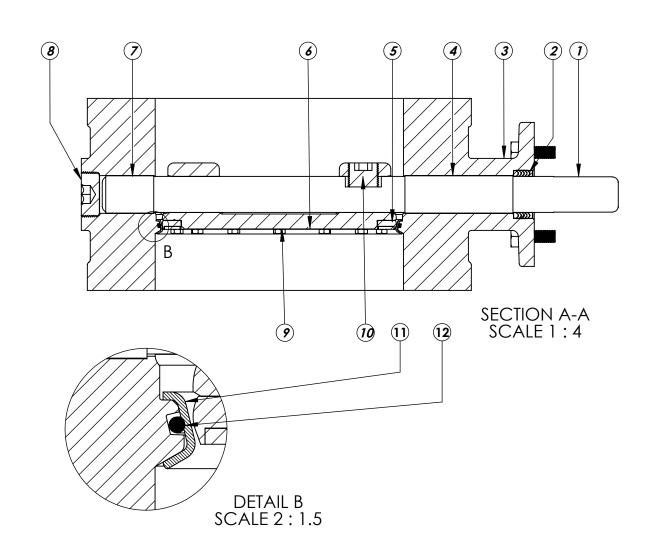
BD10-F1-M11-000

Elmira, NY 14901

FLANGED ENDS **BURIED OPERATOR - OPEN LEFT**



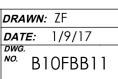


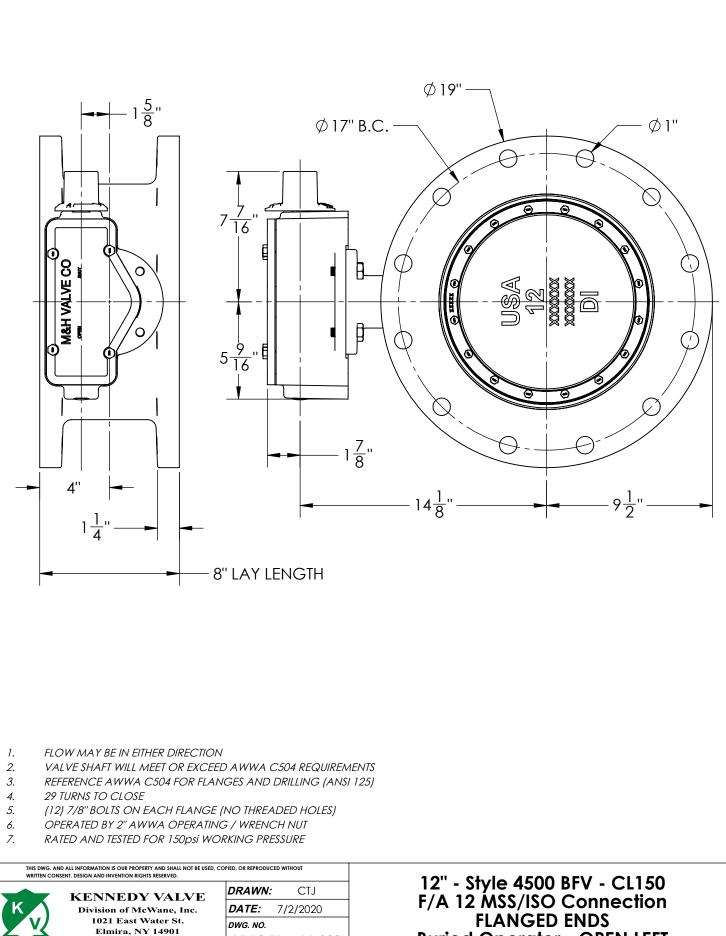


ITEM NO.	DESCRIPTION	MATERIAL
1	VANE SHAFT	304 STAINLESS STEEL, ASTM A-276
2	V-RING PACKING SET	EPDM, BUNA-N
3	BFVBODY	DUCTILE IRON ASTM A-536
4	UPPER JOURNAL BEARING	NYLATRON
5	VANE SEAT RING	EPT with SS INSERT
6	HEX HEAD CAPSCREW	18-8 STAINLESS STEEL with NYLOC PATCH
7	LOWER JOURNAL BEARING	NYLATRON
8	BFV BODY END PLUG	STEEL
9	BFV VANE	DUCTILE IRON ASTM A-536
10	VANE SHAFT TORQUE PLUG	18-8 STAINLESS STEEL
11	BODY SEAT RING	316 STAINLESS STEEL
12	BODY SEAT O-RING	BUNA-N



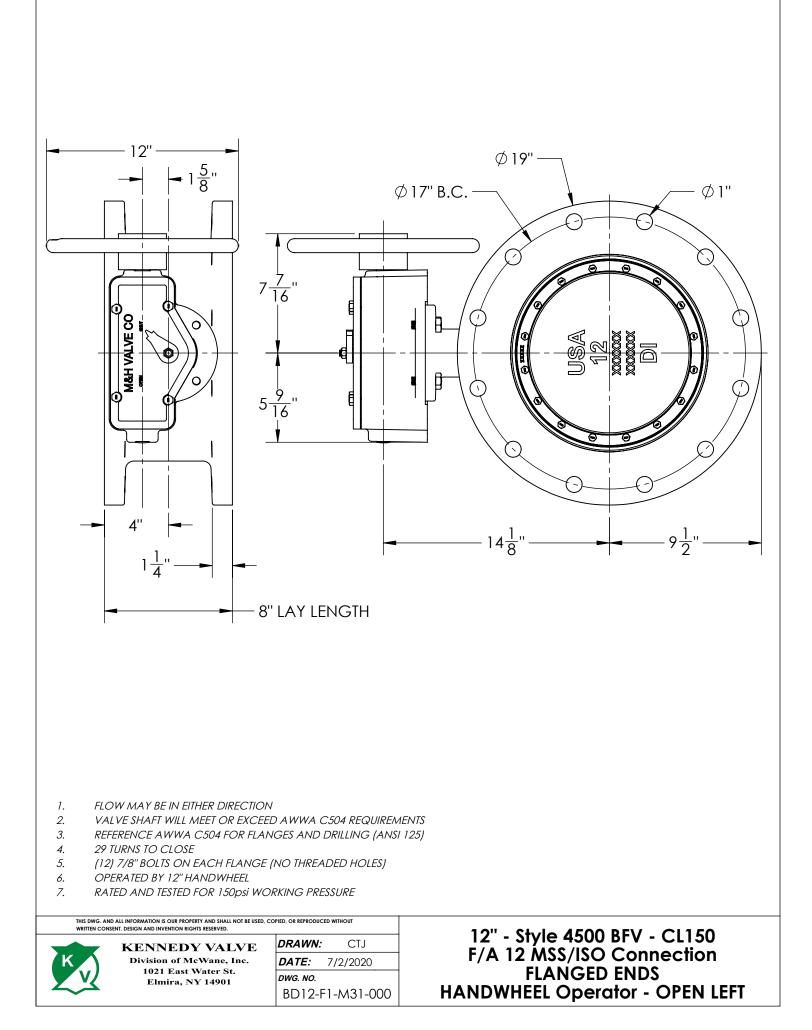
KENNEDY VALVE Division of McWane, Inc. 1021 East Water St. Elmira, NY 14901

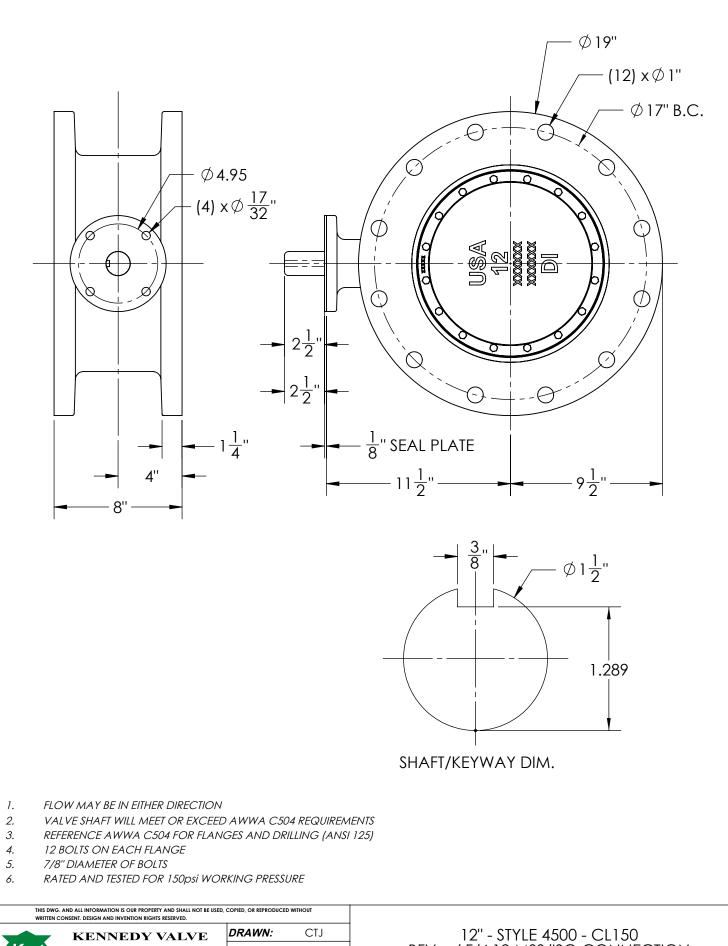




BD12-F1-M11-000

FLANGED ENDS Buried Operator - OPEN LEFT

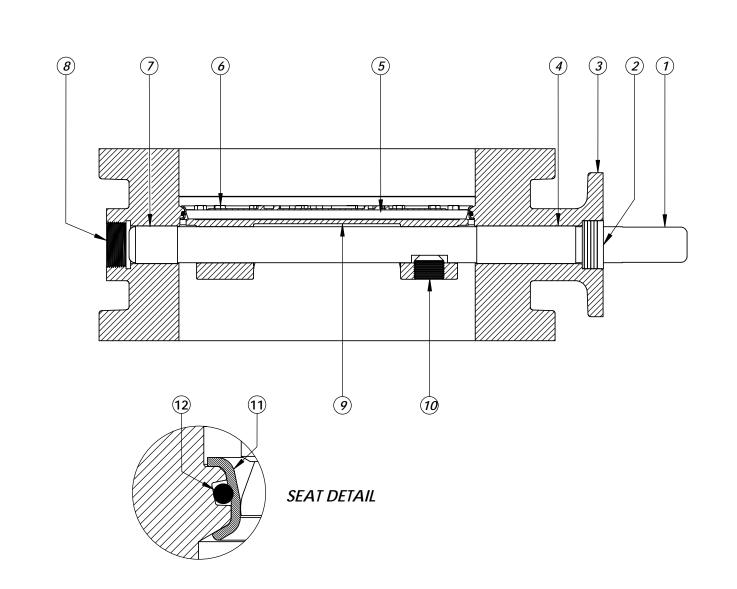




KENNEDY VALV Division of McWane, Inc. 1021 East Water St. Elmira, NY 14901

DRAWN:	CTJ
DATE:	5/9/2019
DWG. NO.	
BD12-	F1-B01-000

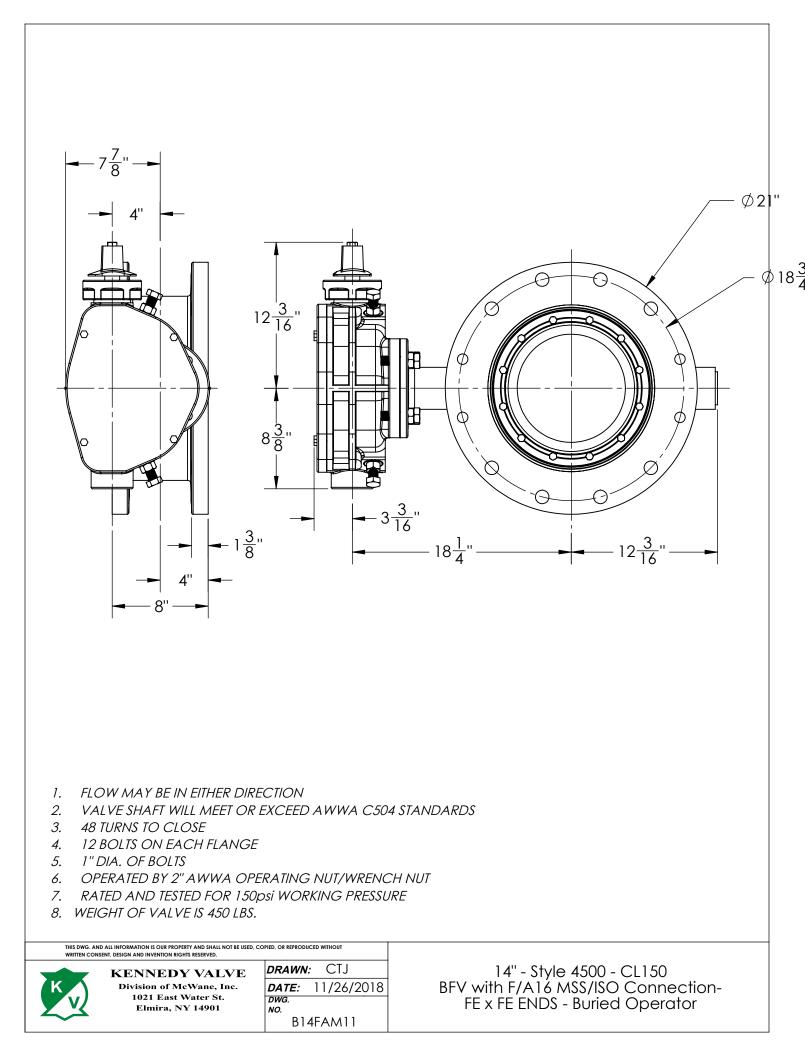
12" - STYLE 4500 - CL150 BFV w/ F/A12 MSS/ISO CONNECTION FLANGED ENDS - BARE STEM w/ SEAL PLATE

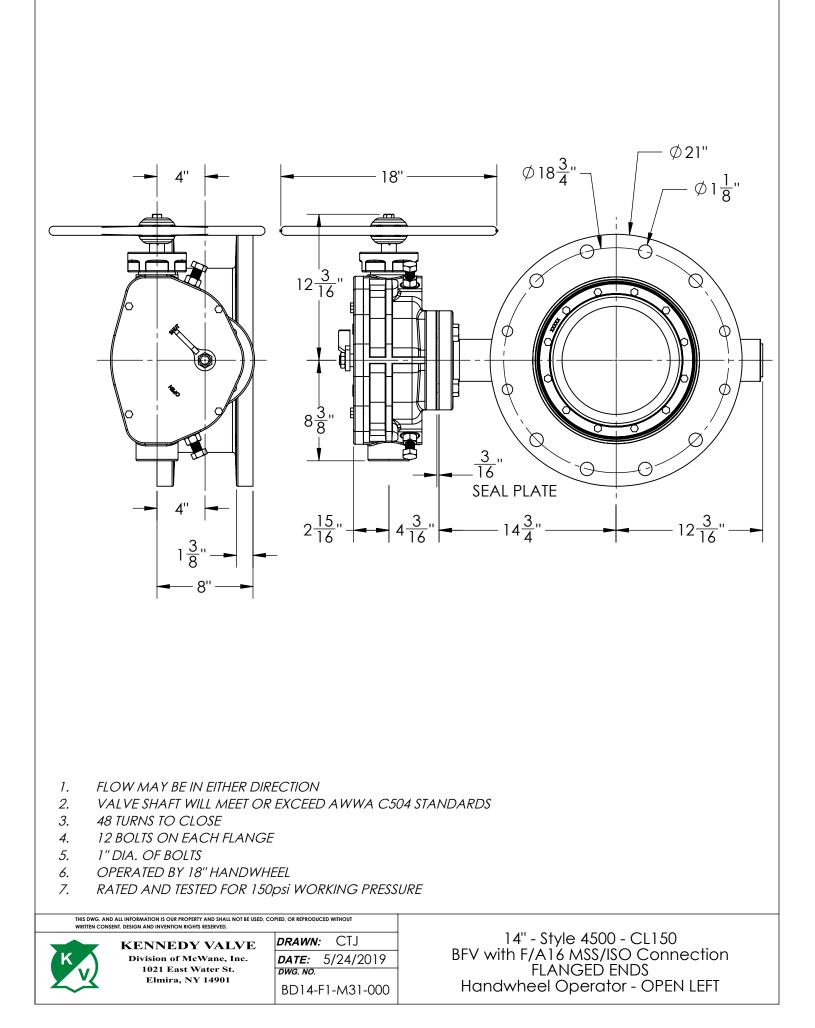


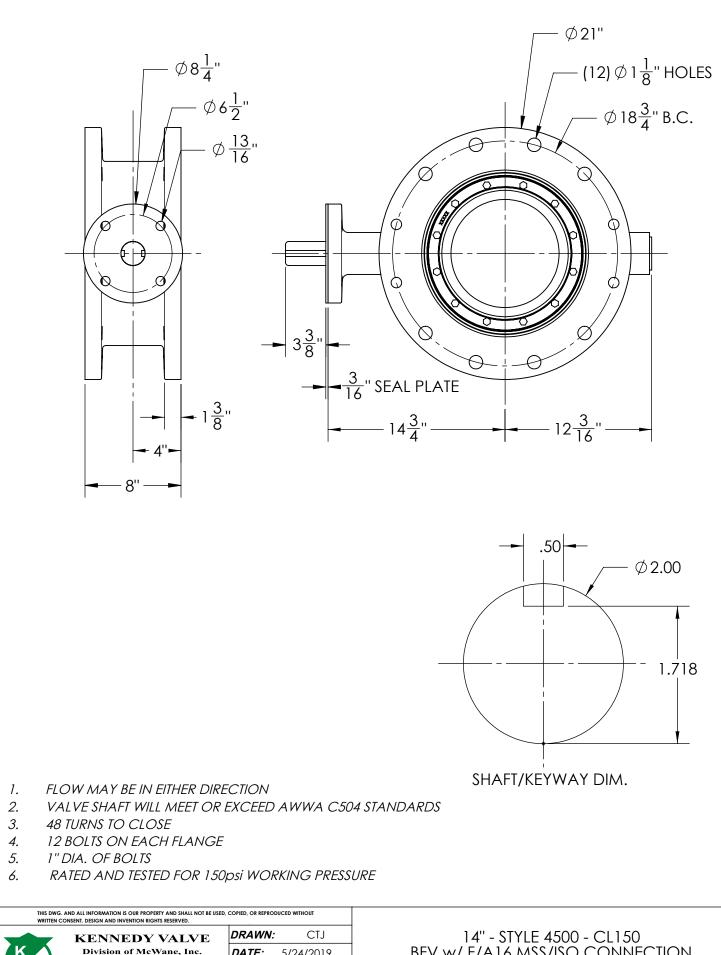
ITEM NO.	DESCRIPTION	MATERIAL
1	VANE SHAFT	304 STAINLESS STEEL, ASTM A-276
2	V-RING PACKING SET	EPDM, BUNA-N
3	BFV BODY	DUCTILE IRON ASTM A-536
4	UPPER JOURNAL BEARING	NYLATRON
5	VANE SEAT RING	EPT with SS INSERT
6	HEX HEAD CAPSCREW	18-8 STAINLESS STEEL with NYLOC PATCH
7	LOWER JOURNAL BEARING	NYLATRON
8	BFV BODY END PLUG	STEEL
9	BFV VANE	DUCTILE IRON ASTM A-536
10	VANE SHAFT TORQUE PLUG	18-8 STAINLESS STEEL
11	BODY SEAT RING	316 STAINLESS STEEL
12	BODY SEAT O-RING	BUNA-N



KENNEDY VALVE Division of McWane, Inc. 1021 East Water St. Elmira, NY 14901 DRAWN: KLM DATE: 10/2016 DWG. NO. BFE-15-45-312-ISO

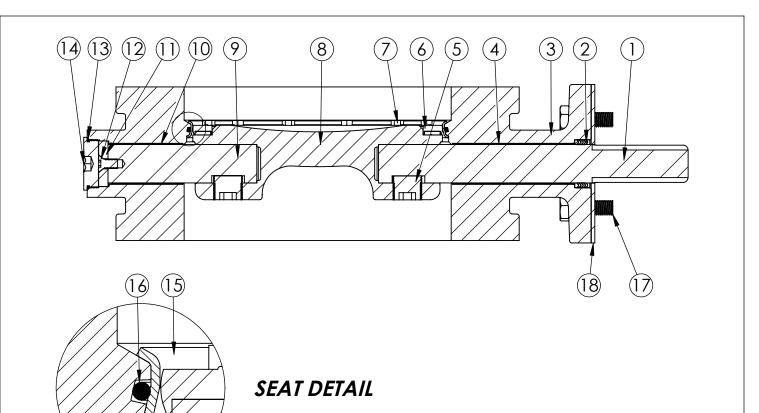






1021 East Water St. Elmira, NY 14901

DATE: 5/24/2019 DWG. NO. BD14-F1-B01-000 14" - STYLE 4500 - CL150 BFV w/ F/A16 MSS/ISO CONNECTION FLANGED ENDS - BARE STEM w/ SEAL PLATE



ITEM NO.	DESCRIPTION	MATERIAL
1	OPERATOR SHAFT	304 STAINLESS STEEL, ASTM A-276
2	V-RING PACKING SET	EPDM, BUNA-N
3	BFV BODY	DUCTILE IRON ASTM A-536
4	UPPER JOURNAL BEARING	FIBER & REINFORCED TEFLON
5	TORQUE PLUG	304 STAINLESS STEEL, ASTM A-276
6	VANE SEAT RING	EPT W/ STAINLESS STEEL INSERT
7	HEX HEAD CAP SCREW	18-8 STAINLESS STEEL W/ NYLOC PATCH
8	BFV VANE	DUCTILE IRON ASTM A-276
9	THRUST SHAFT	304 STAINLESS STEEL, ASTM A-276
10	LOWER JOURNAL BEARING	FIBER & REINFORCED TEFLON
11	THRUST BEARING	BRONZE ALLOY
12	THRUST BEARING CAP SCREW	18-8 STAINLESS STEEL
13	BODY END PLUG O-RING	BUNA-N
14	BODY END PLUG	STEEL
15	BODY SEAT RING	316 STAINLESS STEEL
16	BODY SEAT O-RING	BUNA-N
17	OPERATOR MOUNTING BOLTS	18-8 STAINLESS STEEL
18	ISO F/A16 SEAL PLATE	COMMERCIAL STEEL

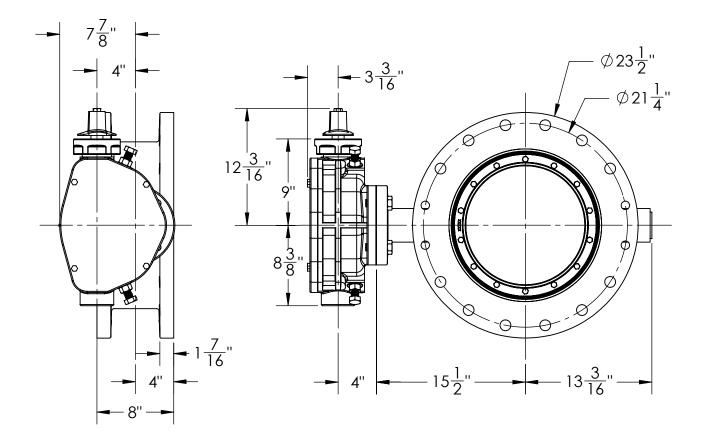
THIS DWG. AND ALL INFORMATION IS OUR PROPERTY AND SHALL NOT BE USED, COPIED, OR REPRODUCED WITHOUT WRITTEN CONSENT. DESIGN AND INVENTION RIGHTS RESERVED.



KENNEDY VALVE Division of McWane, Inc. 1021 East Water St. Elmira, NY 14901



14" AWWA C504 - STYLE 4500 - CL150 BFV w/ F/A16 MSS/ISO CONNECTION SUB-ASSEMBLY - MATERIAL LIST FLANGED ENDS



- 1. FLOW MAY BE IN EITHER DIRECTION
- 2. VALVE SHAFT WILL MEET OR EXCEED AWWA C504 STANDARDS

CTJ

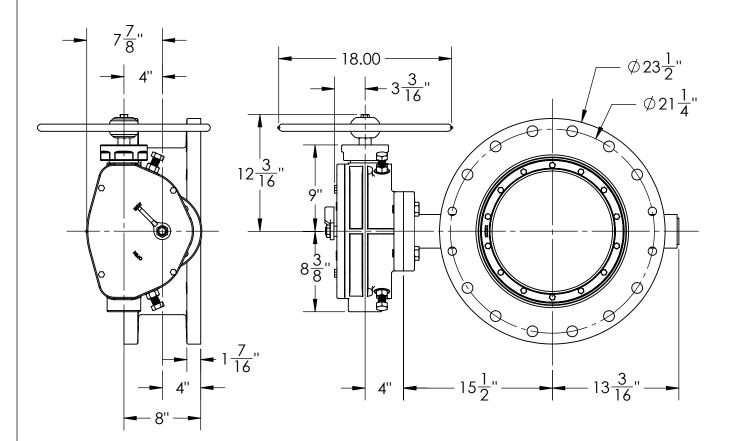
- З. 48 TURNS TO CLOSE
- 16 BOLTS ON EACH FLANGE 4.
- 5. 1" DIA. OF BOLTS
- OPERATED BY 2" AWWA OPERATING NUT/WRENCH NUT 6.
- 7. RATED AND TESTED FOR 150psi WORKING PRESSURE
- 8. WEIGHT OF VALVE IS 450 LBS.

THIS DWG. AND ALL INFORMATION IS OUR PROPERTY AND SHALL NOT BE WRITTEN CONSENT. DESIGN AND INVENTION RIGHTS RESERVED. OR REPRODUCED WITHOUT



DRAWN: **KENNEDY VALVE** 11/26/2018 Division of McWane, Inc. DATE: 1021 East Water St. DWG. *в* в 16 БАМ 11 Elmira, NY 14901

16" - Style 4500 - CL150 BFV with F/A16 MSS/ISO Connection-FE x FE ENDS - Buried Operator



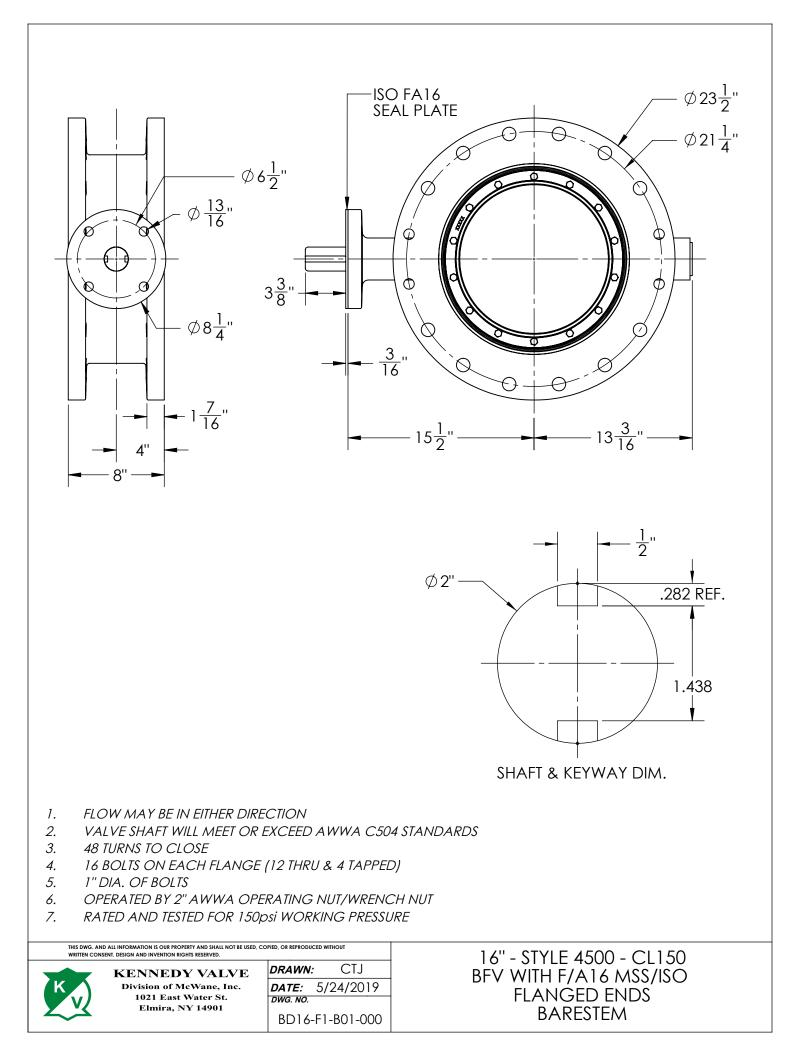
- 1. FLOW MAY BE IN EITHER DIRECTION
- 2. VALVE SHAFT WILL MEET OR EXCEED AWWA C504 STANDARDS
- 3. 48 TURNS TO CLOSE
- 4. 16 BOLTS ON EACH FLANGE
- 5. 1" DIA. OF BOLTS
- 6. OPERATED BY 2" AWWA OPERATING NUT/WRENCH NUT
- 7. RATED AND TESTED FOR 150psi WORKING PRESSURE
- 8. WEIGHT OF VALVE IS 450 LBS.

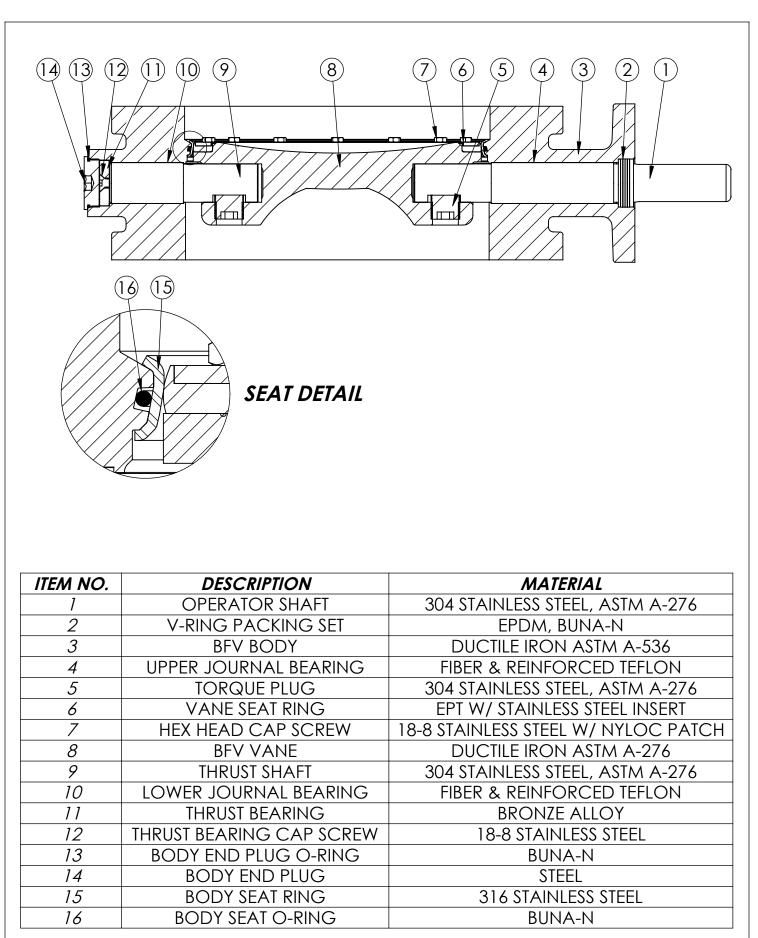


KENNEDY VALVE Division of McWane, Inc. 1021 East Water St. Elmira, NY 14901

DRAWN: CTJ *DATE:* 2/8/2019 *DWG. NO.* B16FAM1101

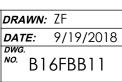
16" - Style 4500 - CL150 BFV with F/A16 MSS/ISO Connection-FE x FE ENDS - Handwheel Operator



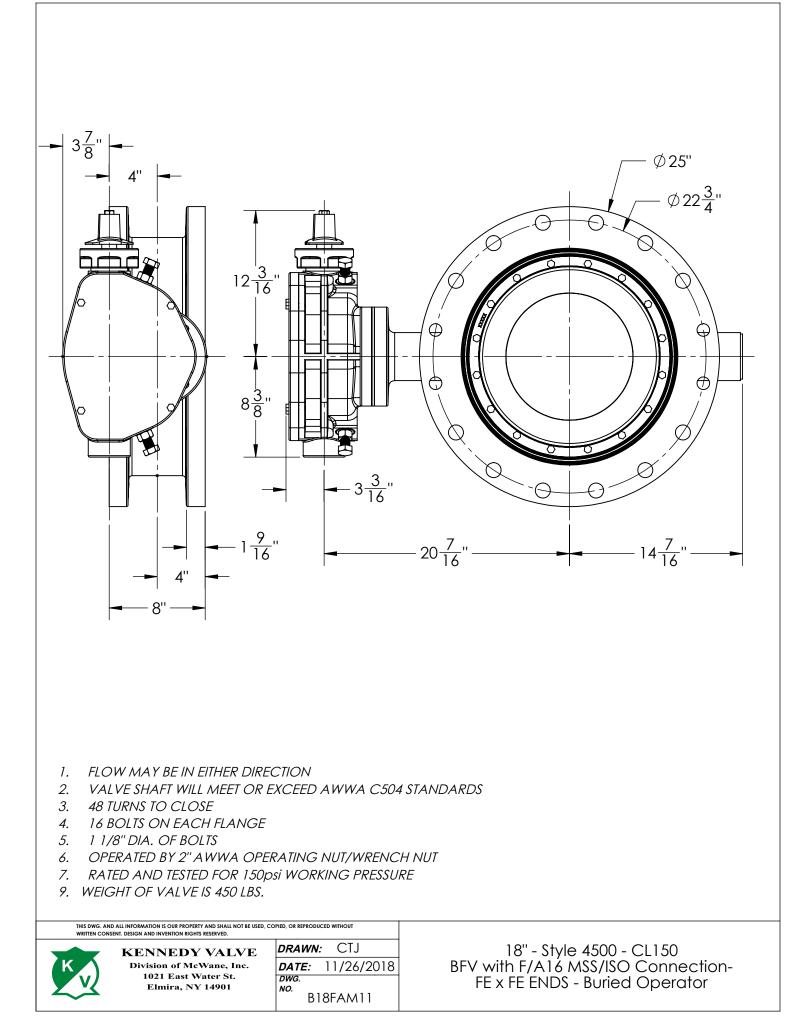


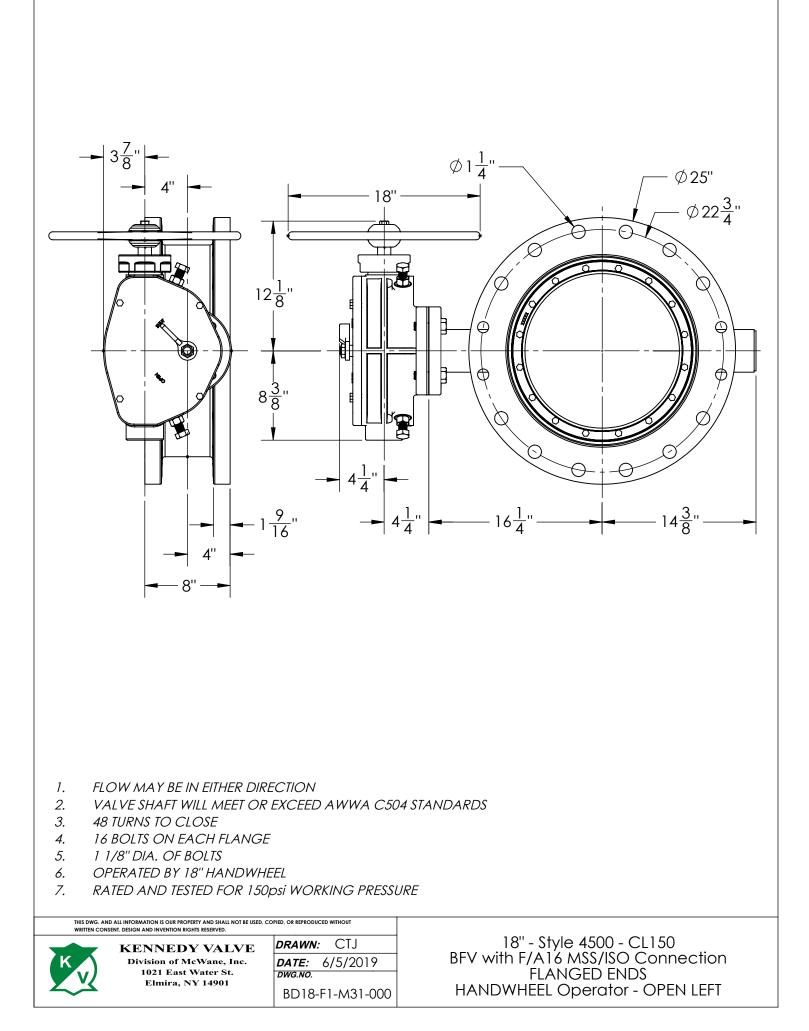


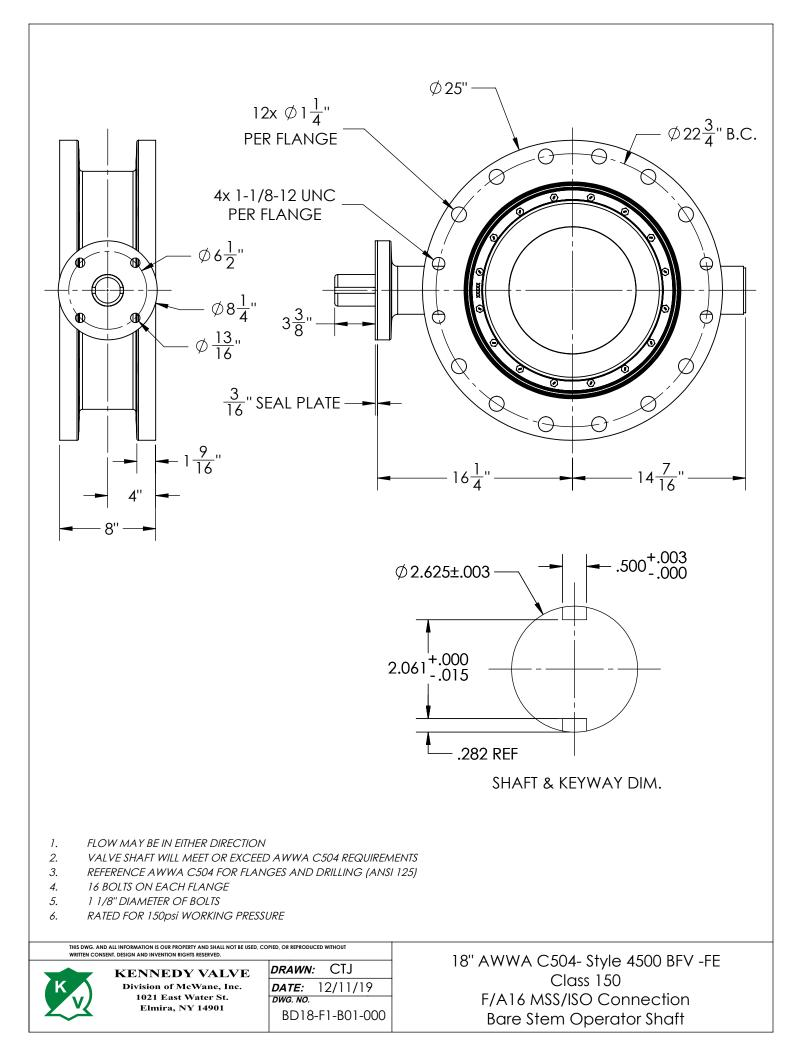
KENNEDY VALVE Division of McWane, Inc. 1021 East Water St. Elmira, NY 14901

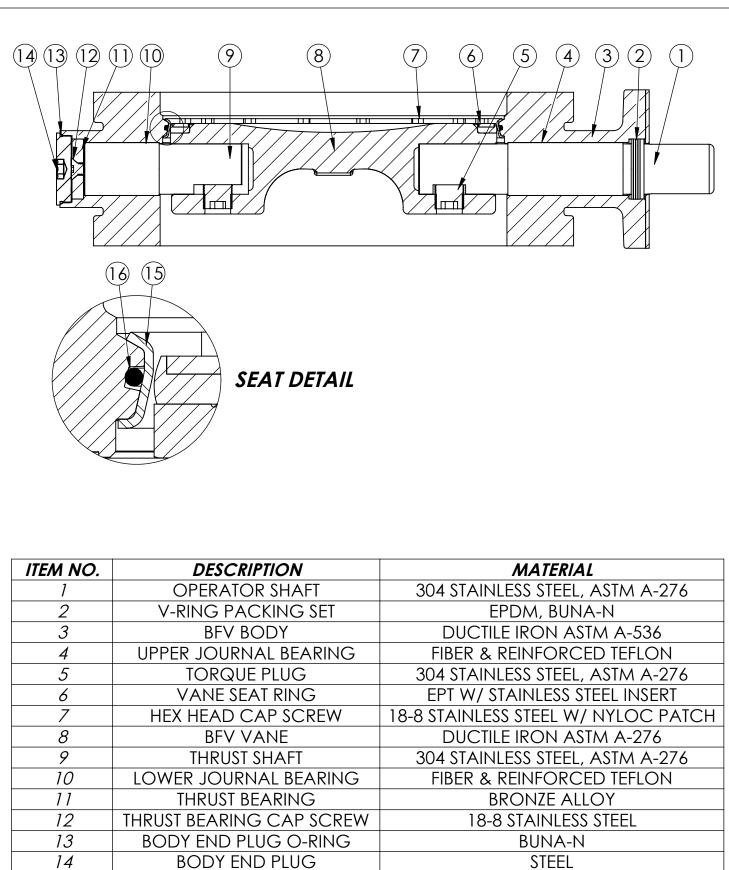


16" AWWA C504 - STYLE 4500 - CL150 BFV w/ F/A16 MSS/ISO CONNECTION SUB-ASSEMBLY - MATERIAL LIST FLANGED ENDS









316 STAINLESS STEEL BUNA-N

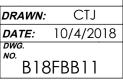
THIS DWG. AND ALL INFORMATION IS OUR PROPERTY AND SHALL NOT BE USED, COPIED, OR REPRODUCED WITHOUT WRITTEN CONSENT. DESIGN AND INVENTION RIGHTS RESERVED.



15

16

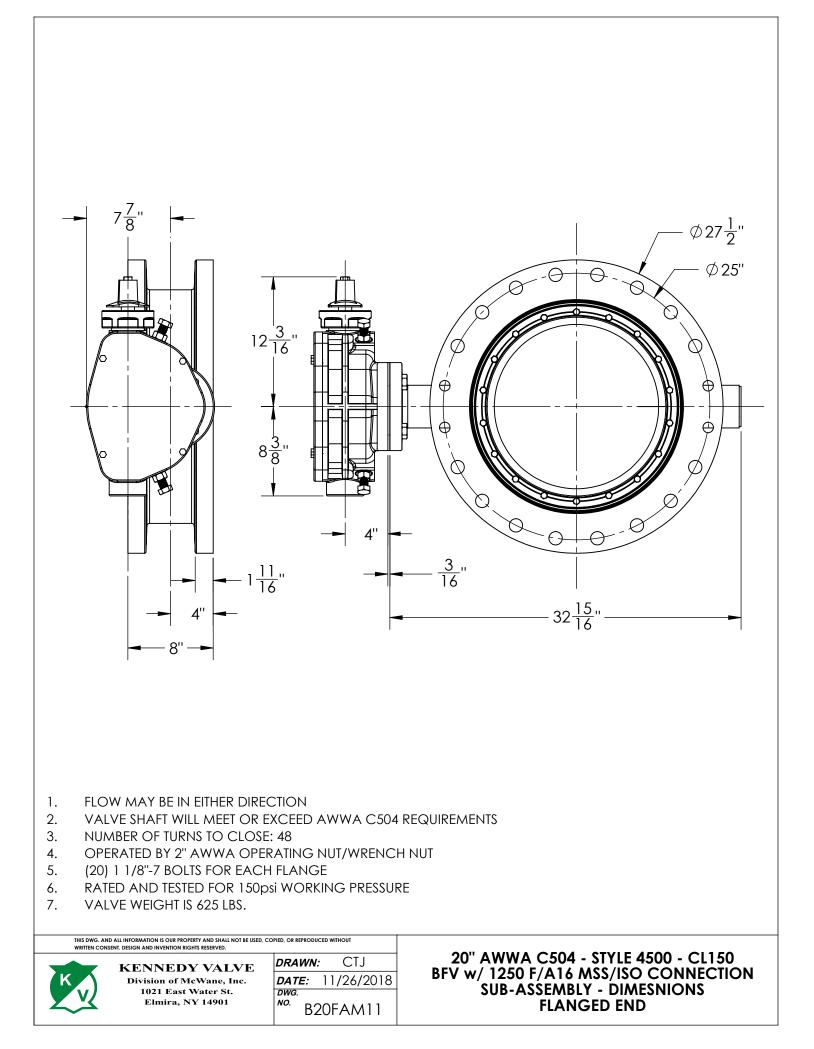
KENNEDY VALVE Division of McWane, Inc. 1021 East Water St. Elmira, NY 14901

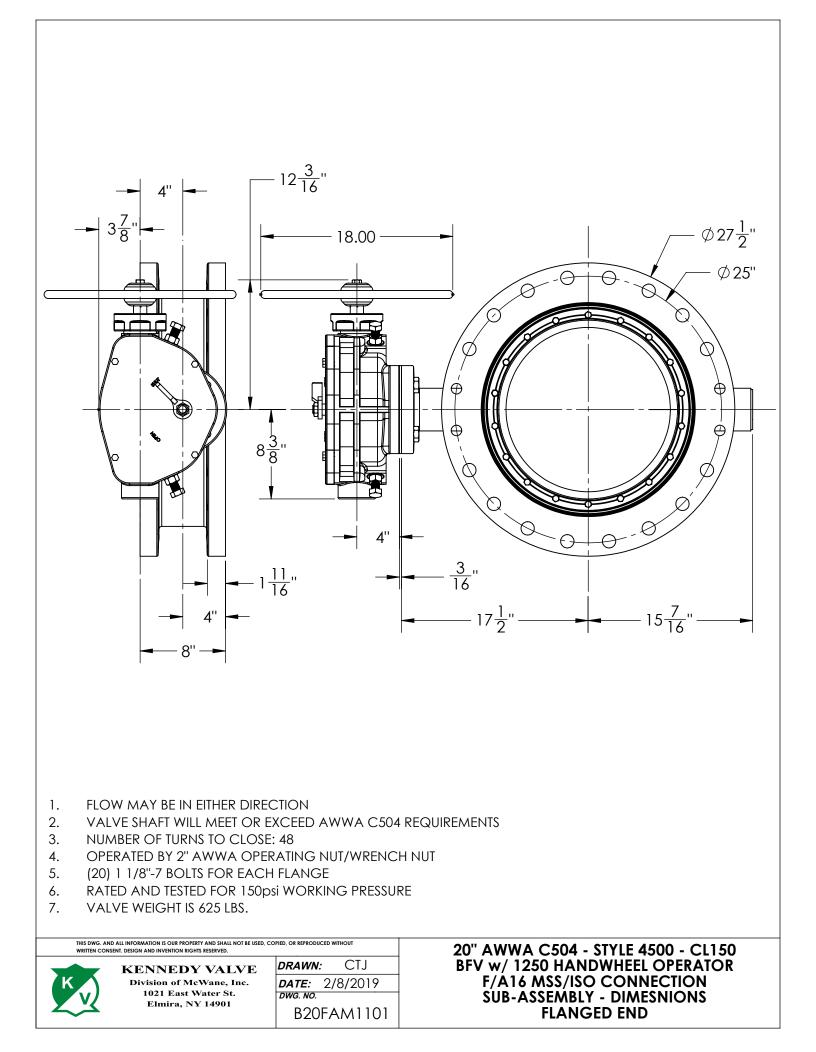


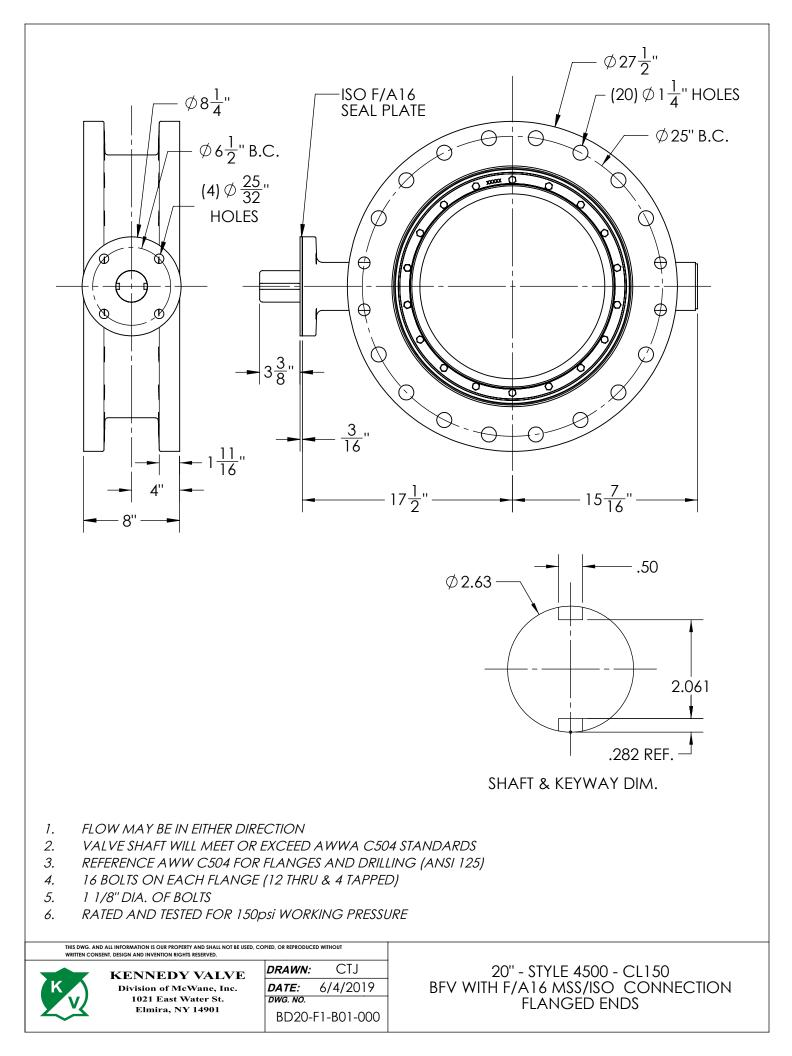
BODY SEAT RING

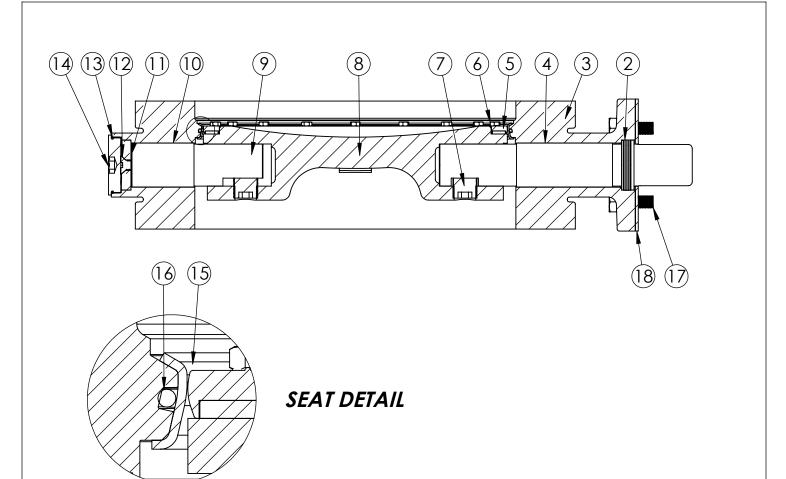
BODY SEAT O-RING

18" AWWA C504 - STYLE 4500 - CL150 BFV w/ F/A16 MSS/ISO CONNECTION SUB-ASSEMBLY - MATERIAL LIST FLANGED ENDS







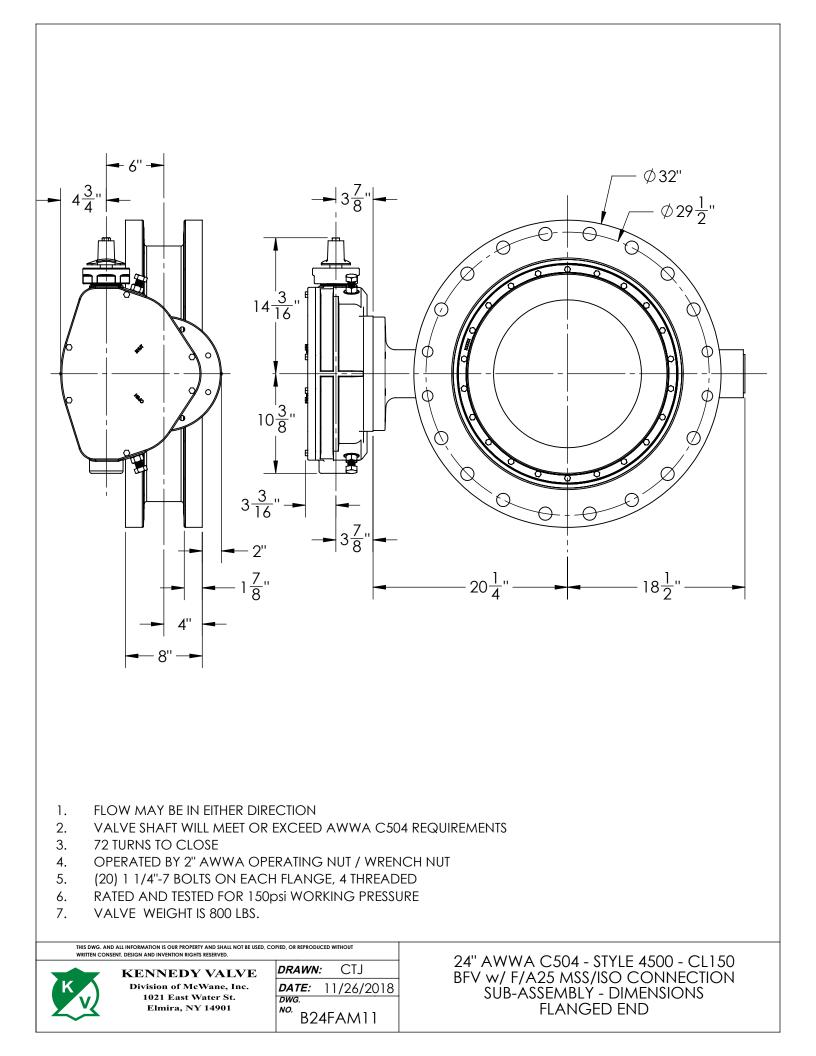


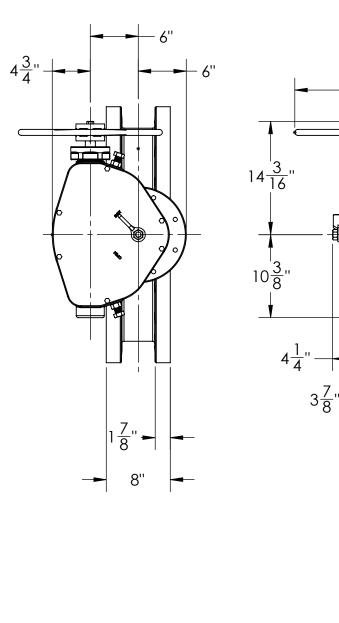
ITEM NO.	DESCRIPTION	MATERIAL
1	OPERATOR SHAFT	304 STAINLESS STEEL, ASTM A-276
2	V-RING PACKING SET	EPDM, BUNA-N
3	BFV BODY	DUCTILE IRON ASTM A-536
4	UPPER JOURNAL BEARING	FIBER & REINFORCED TEFLON
5	VANE SEAT RING	EPT W/ STAINLESS STEEL INSERT
6	HEX HEAD CAP SCREW	18-8 STAINLESS STEEL W/ NYLOC PATCH
7	TORQUE PLUG	304 STAINLESS STEEL, ASTM A-276
8	BFV VANE	DUCTILE IRON ASTM A-536
9	THRUST SHAFT	304 STAINLESS STEEL, ASTM A-276
10	LOWER JOURNAL BEARING	FIBER & REINFORCED TEFLON
11	THRUST BEARING	BRONZE ALLOY
12	THRUST BEARING CAP SCREW	18-8 STAINLESS STEEL
13	BODY END PLUG O-RING	BUNA-N
14	BODY END PLUG	STEEL
15	BODY SEAT RING	316 STAINLESS STEEL
16	BODY SEAT O-RING	BUNA-N
17	OPERATOR MOUNTING BOLTS	18-8 STAINLESS STEEL
18	ISO FA16 SEAL PLATE	COMMERCIAL STEEL

THIS DWG. AND ALL INFORMATION IS OUR PROPERTY AND SHALL NOT BE USED, COPIED, OR REPRODUCED WITHOUT WRITTEN CONSENT. DESIGN AND INVENTION RIGHTS RESERVED.



KENNEDY VALVE Division of McWane, Inc. 1021 East Water St. Elmira, NY 14901 DRAWN: ZF DATE: 8/31/2018 ^{DWG.} NO. B20FBB11 20" AWWA C504 - STYLE 4500 - CL150 BFV w/ F/A16 MSS/ISO CONNECTION SUB-ASSEMBLY - MATERIAL LIST FLANGED ENDS






- FLOW MAY BE IN EITHER DIRECTION 1.
- 2. VALVE SHAFT WILL MEET OR EXCEED AWWA C504 REQUIREMENTS

CTJ

- З. 72 TURNS TO CLOSE
- 4. 20 BOLTS ON EACH FLANGE
- 5. 1 1/4" BOLTS ON EACH FLANGE
- 6. 4 THREADED HOLES ON EACH FLANGE, 1 1/4"-7
- 7. OPERATED BY 18" HANDWHEEL
- 8. RATED AND TESTED FOR 150psi WORKING PRESSURE

THIS DWG. AND ALL INFORMATION IS OUR PROPERTY AND SHALL NOT BE USED, COPIED, OR REPRODUCED WITHOUT WRITTEN CONSENT. DESIGN AND INVENTION RIGHTS RESERVED.



24" AWWA C504 - STYLE 4500 - CL150 BFV w/ F/A25 MSS/ISO CONNECTION HANDWHEEL OPERATOR - OPEN LEFT FLANGED END

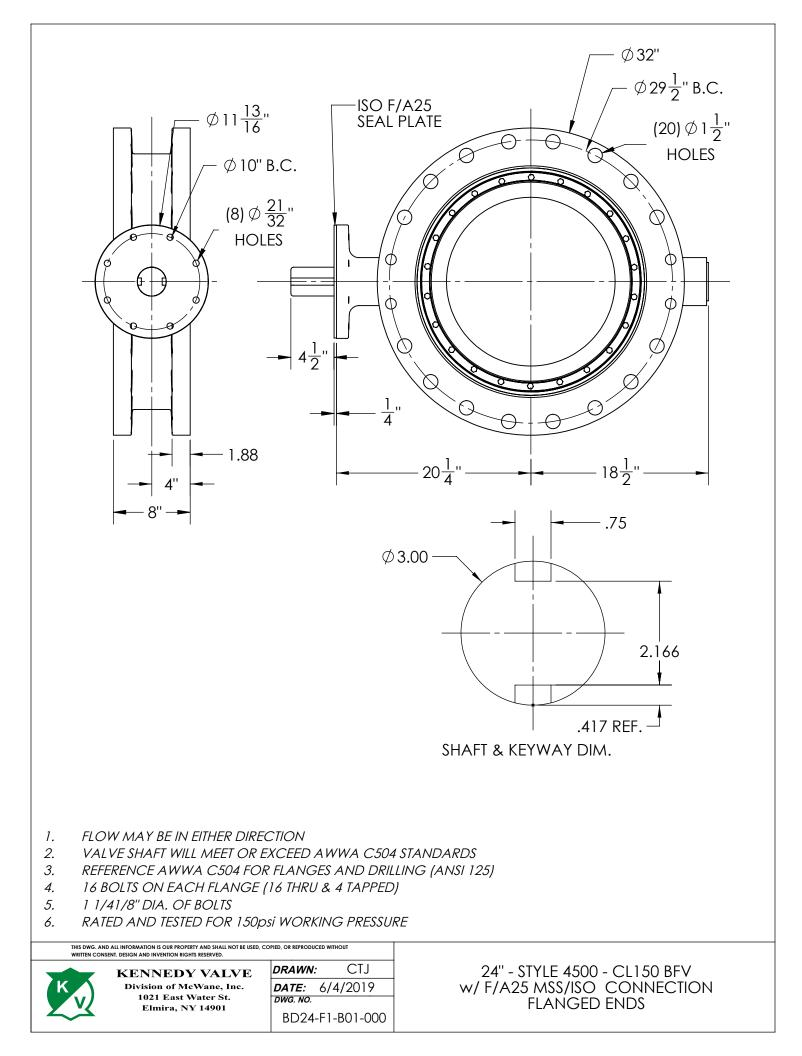
 $\emptyset 1\frac{3}{8}$ "

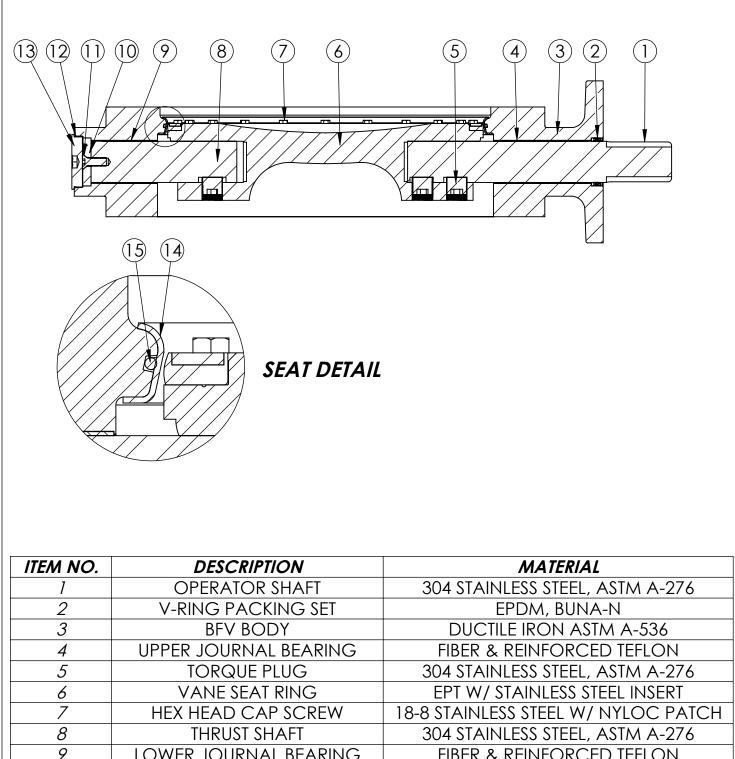
20

18"

 $18\frac{1}{2}$

Ø32''





9	LOWER JOURNAL BEARING	FIBER & REINFORCED TEFLON
10	THRUST BEARING	BRONZE ALLOY
11	THRUST BEARING CAP SCREW	18-8 STAINLESS STEEL
12	BODY END PLUG	STEEL
13	BODY END PLUG O-RING	EPDM
14	BODY SEAT RING	316 STAINLESS STEEL
15	BODY SEAT O-RING	BUNA-N

THIS DWG. AND ALL INFORMATION IS OUR PROPERTY AND SHALL NOT BE USED, COPIED, OR REPRODUCED WITHOUT WRITTEN CONSENT. DESIGN AND INVENTION RIGHTS RESERVED.



KENNEDY VALVE Division of McWane, Inc. 1021 East Water St. Elmira, NY 14901



24" AWWA C504 - STYLE 4500 - CL150 BFV w/ F/A25 MSS/ISO CONNECTION SUB-ASSEMBLY - MATERIAL LIST FLANGED ENDS